UN/CEFACT - ITPD/UN Rec1 Rev - P1029

UNITED NATIONS CENTRE FOR TRADE FACILITATION AND ELECTRONIC BUSINESS (UN/CEFACT)

INTERNATIONAL TRADE PROCEDURES PROGRAMME DEVELOPMENT AREA INTERNATIONAL TRADE PROCEDURES DOMAIN

Recommendation No. 1 United Nations Layout Key for Trade Documents Recommended Practice & Guidelines

FINAL DRAFT FOR PUBLIC REVIEW

SOURCE: Rec1 revision Project Team **ACTION:** Preparation for Internal Review

DATE: September 14, 2016 STATUS: Public Draft v2

Disclaimer (Updated UN/CEFACT Intellectual Property Rights Policy – ECE/TRADE/C/CEFACT/2010/20/Rev.2)

ECE draws attention to the possibility that the practice or implementation of its outputs (which include but are not limited to Recommendations, norms, standards, guidelines and technical specifications) may involve the use of a claimed intellectual property right.

Each output is based on the contributions of participants in the UN/CEFACT process, who have agreed to waive enforcement of their intellectual property rights pursuant to the UN/CEFACT IPR Policy (document ECE/TRADE/C/CEFACT/2010/20/Rev.2 available at http://www.unece.org/cefact/cf_docs.html or from the ECE secretariat). ECE takes no position concerning the evidence, validity or applicability of any claimed intellectual property right or any other right that might be claimed by any third parties related to the implementation of its outputs. ECE makes no representation that it has made any investigation or effort to evaluate any such rights.

Implementers of UN/CEFACT outputs are cautioned that any third-party intellectual property rights claims related to their use of a UN/CEFACT output will be their responsibility and are urged to ensure that their use of UN/CEFACT outputs does not infringe on an intellectual property right of a third party.

ECE does not accept any liability for any possible infringement of a claimed intellectual property right or any other right that might be claimed to relate to the implementation of any of its outputs.

4 RECOMMENDATION No. 1

5 UNITED NATIONS LAYOUT KEY FOR TRADE DOCUMENTS¹

6 INTRODUCTION

- 7 Goods can only move as fast as the transmission and exchange of the information that accompanies
- 8 them. A delay in sending trade documents results in delays at departure, during transit, clearance at
- 9 arrival and final delivery to the buyer (or his appointed representative) and adds considerable cost to
- 10 the trade transaction. Equally, documentary delay can impede prompt payment by the buyer in
- fulfilment of the sales contract. Traditionally the exchange of information by the parties involved in the
- 12 transaction was provided by paper-based documentation. The main problem encountered with this
- method was a lack of a set of coherent, consistent and standard documents.

14 SCOPE

21

24

- 15 The United Nations Recommendation on a Layout Key for Trade Documents provides an international
- basis for the standardization of documents used in domestic and international supply chains and for the
- visual display representation of the documents.
- 18 The standard provides for the:
- Design paper size, margins, spacing and pitch of characters, data fields (depth of field, the number of lines and the number of characters in each line);
 - Data (identifies 18 data fields and defines the nature of the individual data elements);
- Destination (the actual locations of the data fields and coded information on the document); and
 - Flexibility to allow specific requirements within a "free disposal" area.
- 25 These layout rules allow the creation of Master Documents. Subsequently, all documents derived from
- 26 these Masters are based on the principle of the same data appearing in the same place on all forms.
- 27 Information in clear text or coded format can be entered (written, typed or generated from an electronic
- application) using the appropriate data fields and data elements.
- 29 This approach offers the opportunity to use a genuine semantic and data element language per
- document. The UN/Layout Key (UNLK) is a framework for governments and the business community
- 31 to create and establish a series of aligned trade documents. Families of trade-related forms can be built
- 32 for domestic and international trade based on a Master Document covering all aspects of sales and
- purchase order, commercial processes, transport and logistics, finance and payment, and regulatory and
- 34 official procedures.
- 35 The resulting trade documents can be prepared manually or generated electronically using document
- 36 production software solutions. Presentation of the completed trade documents to trading partners, trade
- 37 service providers or government authorities can be achieved physically, or through electronic business
- 38 standards, or other electronic transmission systems or to a national Single Window.

39 BENEFITS

- 40 Implementation of the UN Layout Key (UNLK) for trade documents and any aligned series of forms
- derived from this standard has delivered and continues to deliver significant benefits. Experience has
- 42 shown that the business community sees a considerable time and cost reduction by making the forms
- easier to complete and check. The reduction in the administrative burden of the trade transaction should,
- in turn, improve the trading process and enhance competitiveness.

¹ For the Foreword: suggest that whoever writes this within the UN mention the World Trade Organization's Trade Facilitation Agreement (WTO-TFA) and the relation between this recommendation and the trade facilitation measures of the WTO-TFA.

- 45 For Government and its agencies, and other regulatory authorities, aligned trade documents should
- 46 provide more accurate and reliable trade-related information. Completion of the documents is easier
- 47 and allows for earlier submission of data within the supply chain flow. As the provision of official
- 48 information requirements is easier and simpler, government should see improved trade compliance with
- 49 regulatory and administrative procedures and the collection of correct revenue yields.
- The earlier availability of information should improve the control of trade movements and enhance the
- security of the international supply chain. As a result, government could introduce risk management
- 52 and targeting techniques for increased effectiveness of transit movements and cross border controls,
- through the better deployment of resources.

77

80

81

82

83 84

85

86

87 88

89 90

USE OF INTERNATIONAL STANDARDS

- 55 The United Nations Centre for Trade Facilitation and Electronic Business (UN/CEFACT) recommends
- 56 the use in existing internationally agreed standards for processes, procedures and information flows,
- 57 and available trade facilitation tools and techniques for the introduction of simplification and
- 58 modernisation measures for domestic and global trade transactions and supply chains.
- 59 In support of Recommendation 1, UN/CEFACT recommends the standards published in
- Recommendations Numbers 6, 11 and 22 that apply the Layout Key for Trade Documents.
- The Recommendations provide examples of the use of the UN/Layout Key (UNLK) to design trade
- documents fully aligned to it to meet specific needs within the international trade transaction. Further,
- the Recommendations demonstrate the way this standard could be and, in many national and business
- 64 sector instances has been, applied to stream line the flow of information for the complete trade
- 65 transaction or individual links in the international supply chain.
- The United Nations also publishes the **Trade Data Elements Directory** (TDED) in conjunction with
- 67 the International Organization for Standardization (ISO standard 7372) and the UN/CEFACT Core
- 68 **Component Library** (CCL). The two publications provide the foundations for a simplified, harmonised
- and standardised dataset that can be used to populate the data fields in UNLK derives aligned trade
- documents with required trade related data elements.
- 71 Additionally, Recommendation No. 25 United Nations Electronic Data Interchange for
- 72 Administration, Commerce and Transport (UNEDIFACT) provides a set of internationally agreed
- standards, directories, and guidelines for the electronic interchange of structured data, between independent
- 74 computerized information systems.
- 75 Data on documents should as much as possible be codified in order to simplify international comprehension
- of the information. UNECE provides a number of code list recommendations.

RECOMMENDATION

- 78 The United Nations Centre for Trade Facilitation and Electronic Business (UN/CEFACT) <u>recommends</u>
- 79 that governments and the business community should:
 - adopt the Layout Key for Trade Documents and develop a series of aligned forms for exchanging information for domestic and cross border trade transactions;
 - conduct a thorough review of all the formalities and documentation requirements used in domestic and international trade when adopting the Layout Key for Trade Documents. The objective of the review is to eliminate unnecessary documents from the trade transaction and streamline the business processes and administrative and regulatory procedures used in domestic and international trade.
 - use the United Nations Trade Data Elements Directory (UNTDED) to identify the standard data elements that can be conveyed in trade documents aligned to the Layout Key
 - use internationally developed and recognized code lists in order to standardize the information content exchanged.

- extend a successful implementation of the Layout Key for Trade Documents to using electronic
 business standards of data exchange to prepare, transmit and process domestic and international
 trade information.
- 94

GUIDELINES FOR THE APPLICATION OF THE UNLK

95 **1**. Introduction

- 96 The UNLK is a system for the preparation of trade-related information in a simple easy-to-use,
- 97 harmonized and standardized format. Consequently, trade documents presented to business partners in
- 98 the trade transaction, trade services providers and government authorities and agencies meet three
- 99 important requirements for the exchange of trade data: completeness, accuracy and timely submission.
- 100 Over the past decades many countries and international organizations have adopted the United
- Nation Layout Key for Trade Documents (UNLK) for both domestic and international trade to meet
- legal obligations of international conventions, the business needs of the trading community and
- official government requirements. These countries and organizations have identified the UNLK as a
- valuable tool in a program of reform and modernization through the implementation of trade facilitation
- measures to simplify, harmonize and standardize the trading process.
- The use of the UNLK standard has brought the adopting countries and organizations many benefits,
- such as the development of an aligned series of trade forms, the streamlining and modernization of
- business processes and administrative procedures, and improvements in the efficiency of the domestic
- market and international supply and value chains.
- The alignment of trade forms to the UNLK involves analysis, simplification and standardization of the
- information in the trade documents and its representation. As such the use of aligned trade documents
- is an important step towards the dematerialization of paper documents and the introduction of electronic
- documents. As the UNLK standard is integrated into the suite of UN/CEFACT e-business standards the
- use of aligned documents also facilitates the use of dual (i.e. paper and electronic) document flows
- which is an important requirement in many environments.

1.1 Benefits of Aligned Documents

- 117 Using the UNLK to create aligned documents, using coded information, effectively creates a common
- language for multiple actors, regardless of the economy from which they operate. Aligned forms are
- simpler and easier to process as the same information appears in the same position on each form in the
- series. This is particularly helpful where a document is completed in a language foreign to the reader,
- sometimes with a foreign alphabet or script.
- Forms derived from the standard can cover the whole trade transaction, both domestic and international,
- or specific links in the international supply chain.
- 124 An aligned series of trade documents offers numerous benefits. Aligned forms are:
 - easier to complete, following a simple, logical and consistent format with common data entered in the same position on each form;
- easier to check, improving the speed and flow of information in the trade transaction especially for time sensitive (just-in-time) goods movements; and
- less prone to error.
- 130 As a result:

125

- compliance with trading custom and practice and national and international obligations is simpler and easier;
- commercial activities are more efficient and effective; and
- business costs are reduced and administrative burdens are lessened.
- 1.2 Information quality and availability
- As the same data will often be reused from one document to the next, it is possible to start filling out
- the document before it is actually used. In some cases, the entire document may be completed well in
- advance of the official use of the document. An example of this is the customs import declaration. The

- 139 customs import declaration is usually based on information which is available in other trade documents
- such as the invoice, certificate of origin, packing list, transport document, etc. All of these documents
- are completed by the time of export, however the import declaration is usually only required at the time
- of arrival of the goods. The information which will populate the import declaration is known well in
- advance and could allow an earlier submission of the data. Governments would consequently be able
- 144 to devote efforts to risk management and targeting techniques as opposed to the routine checking of
- 145 documents.
- 146 As the information between different documents is often identical, if the preparation of these documents
- is coupled with relevant software, the software should be able to ensure that the semantically same data
- is the same on all trade forms, improving the data quality.
- Domestic trade performance can be similarly improved. In particular, national tax regulatory and
- administrative procedures are harmonized and standardized through the presentation and processing of
- domestic trade forms. Governments should therefore experience an improvement in the collection of
- domestic revenue and tax yields, better control of domestic market transactions and, where appropriate,
- the movement of goods with enhanced protection of society and its citizens.

2. DESIGN PRINCIPLES & TECHNICAL SPECIFICATION

- 155 The United Nations Layout Key (UNLK) is intended specifically as a basis for the designing of aligned
- series of forms employing a master document in a reprographic one-run method of document
- preparation; it can also be applied for the layout of visual display presentations in electronic data
- applications.

- 159 The UNLK is based on a controlled measurement of margins, lines, spacing, font size... These find
- their source in documents printed with a typewriter or printer. In 1985, the UNLK became an ISO
- standard: ISO 6422. The specifications are present in this ISO standard and have not changed since the
- 162 1982 version of the UNECE Recommendation. The UNLK is based on an A4 size paper (210mm x
- 297mm) as defined in ISO 216, where the top margin and the left-side margin are defined and fixed at
- 164 10mm and 20mm respectively. (On A4 size paper, the right and bottom margins are 7mm.)
- 165 The <u>Image Area</u> (where all of the information can be entered) corresponds to 183mm in width and
- 280mm in height. This image area is divided in to a grid of boxes, or "Standard Boxes," each being
- 167 22.86mm in width and 8.48mm in height. This allows eight boxes to be placed horizontally and 33 lines
- vertically. This results in a grid which was agreed between UNECE and ISO (see ISO 3535 "Forms
- design sheet and layout chart"), called the "Layout Chart." See figure 01 below.
- When the UNLK was developed, typewriters and printers generally used characters which occupy a
- width of 2.54mm (1/10 inches). The space between printed lines is 4.2333mm (1/6 inches). The result
- is that 8 characters can occupy one single "Standard Box." If two boxes are combined, 17 characters
- can be entered. If four boxes are combined, 35 characters can be entered. If the full line is used,
- 174 combining all eight boxes, 70 characters can be entered. Although today more characters could be
- entered into each box, the number of characters and spaces are used as the basis for many of the
- standards such as TDED or UN/EDIFACT to define the attributes of the data.

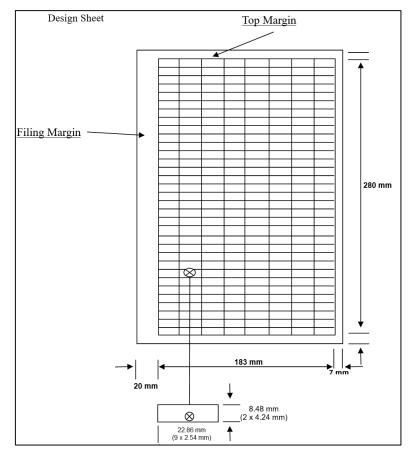


Figure 01: Graphical Principle of the Layout Chart (from the UNECE/UNESCAP document)

2.1 Data fields

Based on this Layout Chart, a <u>UNLK Document</u> is generated by creating boxes or "<u>fields</u>" where the information will be entered on the resulting form. These <u>fields</u> combine a certain number of Standard Boxes and have a frame drawn around these. Horizontally, these combinations of boxes will create either a single column, two columns (combining four <u>Standard Boxes</u> each), four columns (combining two <u>Standard Boxes</u> each) or eight columns (each with only one <u>Standard Box</u>), or some combination of these.

Each <u>field</u> will usually have a heading (or box title) in order to understand what information is to be entered within it. This should be in smaller font size (ideally 6 or 8 points), in the top-left hand side of the <u>field</u>. It is possible that each <u>field</u> is also numbered (or only has numbers). These should also be in smaller font size in the top-left hand side of the <u>field</u>. It is a good practice to have both a number for each <u>field</u> followed by a heading. This allows identification of the <u>field</u> and separate guidelines on how to fill out the resulting form (see Annex on Field Completion Guide, Annex 1).

The information which is entered into the field (the <u>data entry</u>) will be either a codified data entry or a descriptive data entry. Proper usage of the field would be to have descriptive data entry aligned to the left and codified data entry aligned to the right.

Date of document	Field code:	
Descriptive entry:	Coded data entry:	
5 February 2008		20080205

Figure 02: Example of a field, its headings and data entry

2.2 Model Form

Since the 1961 version of the UNLK work group, it was agreed to develop a "model form" including data that was common for the majority of documents used in international trade. The result was 17 specific data items which were grouped according to broad function such as parties, transport information, commercial data and goods details.

The Image Area was divided into four main areas:

- the upper-left side reserved for parties (consignor, consignee, forwarder) and transport details. This section is four Standard Boxes wide and twelve lines in height.
- the upper-right side reserved for commercial details (terms of delivery, payment), buyer (if different from consignee), dates and references, statistical data (country of origin and destination). This section is four Standard Boxes wide and twelve lines in height.
- the next section reserved for goods details (shipping marks, number, kind of packages, goods description, gross weight and volume) and customs purposes (commodity number, net quantity, value). It was found that most documents only have one or two goods, but there are cases where there can be significantly more goods on a single document such as for automotive or machine parts. The depth of this section was therefore not restricted, and continuation sheets could be used.
- in addition to these three "common" sections, there is a need to provide information specific uniquely to particular documents. This is called the "free disposal area", which is situated at the base of the document. The bottom-right hand corner is used for the signature.

A continuation sheet is used when the information intended in the section for goods details and customs purposes (the middle section) is insufficient for the amount of data which must be conveyed in the paper document. This could be the case on an invoice or a packing list, for example, where multiple merchandise will be on the document. When a continuation sheet is used, it only represents the section for goods details and customs purposes and must be accompanies by a first page based on the UNLK where the other three image areas are used as 'header' information which would be relevant for all merchandise on the continuation sheets. More than one continuation sheet can be used depending on the quantity of data to be conveyed.

2.3 Deriving aligned forms

The UNLK is a generic format that will not directly meet the documentary requirements of a specific country or industry sector. It serves as the basis for deriving subsidiary national and international layout keys and ultimately aligned forms that can be used for business transactions. Such an aligned form specifies data elements of the UNLK in greater detail, adds other data elements required for a specific business process, or suppresses data elements that are not required.

- 232 The three following rules should be observed in designing forms derived from the UNLK:
 - data elements that are specified in the UNLK and will be used in the derived form should be placed in the corresponding space in the aligned form.

- data elements that are not specified in the UNLK should be placed in the "free disposal" area of the derived form.
 - data elements that are not required in the derived form can be disregarded. The corresponding space can be added to the "free disposal" area. These fields should, as much as possible, respect the four sections of the model form (transport information in the area meant for transport; statistical data in the area intended for statistical information).

2.4 Bar Codes on the paper UNLK

- 242 Barcodes/ QR Codes (Quick Reference Code, a matrix bar code) render data printed on e-Documents
- into machine readable objects. Bar codes are symbols that can be read into machines and help quickly
- 244 access the relevant records from computers, thus saving precious time in data entry.
- 245 It is useful to render a few of the data fields into a bar code or QR codes, especially true for the document
- reference numbers. The layout design in UNLK may provide a few areas for the insertion of bar codes.
- 247 depending upon the restriction of space, the "free disposal area", the "signature space", the space meant
- for the document reference number (upper right hand corner) and the margins in the upper right hand
- corner may be used for inserting bar codes.
- 250 As such only a few bar codes can be printed on the document, especially with a view to quickly access
- associated data.

237

238239

240

241

252 3. Data Fields & Elements

- 253 When it was first introduced in the 1960's-1970's, the main focus of implementers of the UNLK was
- on the visual harmonization of trade documents to align to the specific format described above. With
- 255 the globalization of trade and the need to automate information flows, the task of precisely defining the
- document data content has become very important. This is underlined by the growing need to automate
- trade documents and introduce paperless trade. A precise, unambiguous definition of the data content
- is a prerequisite for electronic trade documents.
- 259 The previous version of this recommendation's guidelines established a list of the most common
- 260 "boxes" within representative documents based on the UNLK. Most of this content has been reproduced
- in the annex 1 of the current version. The resulting Layout Key provides a series of what we now call
- standard data elements with related representations and a standard sequence for their presentation.

263 3.1 UNTDED and UN/CCL

- The UNLK recommends using the United Nations Trade Data Elements Directory (UNTDED) to define
- these data elements in a non-technical, syntax neutral manner. Each UNTDED element consists of a
- data element tag in the form of a four-digit number, a name (informative) and a description. In addition,
- the data element may have a reference to an UN-recommended code list. The UNTDED has been the
- 268 reference within the UNLK as the agreed data standard both for paper documents and electronically
- 269 exchanged information.

279

- The UNTDED was the foundation work for the UN/CEFACT libraries such as UN/EDIFACT and the
- UN Core Component Library (CCL). The CCL provides a set of global trade classes for data exchange
- and establishes an enhanced, semantic dictionary of all trade-related terms.
- 273 Each UNTDED element consists of a data element tag in the form of a four-digit number to identify
- unambiguously data element irrespective of the language used. For instance, 8260 is the tag either for
- 275 the Transport equipment identifier in English and "Identifiant de l'équipement de transport" in French.
- An example data field for Transport Equipment from the Layout Key is listed below along with data
- elements name or identifier that would be appropriate for entering into that particular data field. (See
- Annex 1 for a more complete list of data fields and data elements, specified in the UNLK.)

Standard Identifier Name Definition

UNTDED	8260	Transport Equipment. Identifier	To identify a piece of transport equipment e.g. container or unit load device.
UN/EDIFACT	8260	Equipment identification number	To identify equipment.
UN/CCL	UN00001983	Transport Equipment. Identification. Identifier	A unique identifier for this piece of transport equipment.

Figure 03: "Transport Equipment" in UNTDED, UN/EDIFACT and UN/CCL

Data Field – Transport Equipment: UNLK Line 13-14, Positions 45-68

3.2 Codified data entry

The encoding of trade data is a very efficient and secure way to exchange information. Using code lists for trade data has several advantages:

- Information is precise, unambiguous, and language neutral;
- All partners in the supply chain use the same information;
- Code lists are important for automated data processing;
- Code lists are maintained by maintenance agencies, ensuring high quality.

UNECE has developed a number of recommendations and code lists for the most important data elements in international trade such as country codes, currency codes, units of measurement, and codes for trade and transport locations:

UNECE Rec. #	ISO#	UNECE Recommendation Name
3	3166	ISO Country Code for Representation of Names of Countries
5		Abbreviations of INCOTERMS
7	8601	Numerical Representation of Dates, Time and Periods of Time
9	4217	Alphabetic Code for the Representation of Currencies
16		LOCODE - Code for Trade and Transport (Ports and other) Locations
17		PAYTERMS - Abbreviations for Terms of Payment
19		Codes for Modes of Transport
20		Codes for Units of Measurement used in International Trade
21		Codes for Types of Cargo, Packages and Packaging Materials
23		Freight Cost Code – FCC
24		Trade and Transport Status Codes
28		Codes for Types of means of transport

280281

282

283 284

285

286

287

288289

290

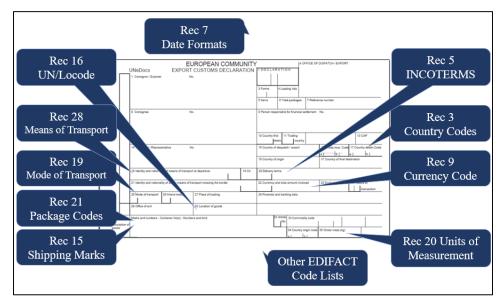


Figure 04: Example of code list usage on the EU Single Administrative Document

4. ALIGNED SERIES OF TRADE DOCUMENTS

4.1 Benefits of Aligned Series of Documents

An aligned series of trade documents is a set of commercial and official forms used in domestic and international trade that have been fully aligned with the United Nations Layout Key (UNLK) standard. Using an aligned series takes the burden out of form filling, speeds up checking forms for completeness and accuracy and significantly reduces costs for both business and government.

The aligned series of forms can contain any number of trade documents from the simplest domestic supply chain (buyer, seller, transporter, and bank professionals) to the most complex international trade transaction involving as many as forty parties (some requiring specific industry sector forms) handling the traded goods and the accompanying documents. As the same details are found in the same place on each document the system can be used for a variety of applications in business processes and official procedures.

The aligned series of trade documents allows trading partners, the delivery and transport services providers, the banking and insurance sectors, and authorities and other regulatory agencies to select the forms required to meet business needs and regulatory requirements for a particular trade transaction or supply and value chain. Consequently, duplicate or redundant forms are eliminated, cutting out waste and improving the speed and efficiency of the flow of trade related information.

Many countries and groups of trading nations have adopted the system with up to 70 trade documents in an aligned series. This has resulted in a more efficient and cost effective method of exchanging trade related data and complying with trade regulations and the requirements for the security and safety of the international supply chain. In addition to the benefits described earlier using an aligned system offers:

- a definitive reference manual and training guide to the trade documents used in the domestic and global marketplaces kept up to date as trade documentary requirements change and trading practices develop;
- even if heading languages are different, the content of the box will be understood as it is in the same position on all forms;
- the option of using information and communication technology (ICT) standards for the completion of trade documents by computer and other methods of electronic data interchange.

An aligned series of trade documents also offers the opportunity for business and government to chart a migration path to a paperless (or significantly less paper) environment where trade information passes from origin to destination with the minimum of human intervention. The trade related information flowing along this 'data pipeline' would be accessible at any point by any party, authority or agency involved in the transaction that has been properly approved and certified in advance.

4.2 Development of an Aligned Series of Trade Documents

The UN Layout Key (UNLK) serves as a basis for the creation of subsidiary trade documents for domestic and international trade and for specific business sector needs. Such derived forms can be fully aligned to the standard only if certain basic rules are observed, ensuring a proper hierarchical structure of interdependence, and relationships between forms at a number of levels.

<u>International specialized or sectoral layout keys</u>: Intergovernmental or non-governmental standards (mainly optional) which direct the layout of further data elements common to the special application or sector for which the layout key is intended. They serve as the basis for the design suitable for use in a one-run system.

Aligned international standard forms: Internationally established forms (mostly mandatory) which direct the layout of further data elements required in relevant international legal acts: treaties, conventions, protocols and similar agreements. These forms do not, in principle, permit any deviation in design or coding. Models of standard forms are often included in such agreements and are named in accordance with the documentary function which they fulfil.

<u>National layout keys</u>: Nationally recommended standards (mandatory or voluntary) which, taking into account relevant specialized and sectoral layout keys and standard forms, direct the layout of any further nationally required data elements with a view to establishing national aligned series of trade documents.

<u>National masters</u>: Nationally recommended standards (mandatory or voluntary) which, taking into account relevant specialized and sectoral layout keys and standard forms, include further required data elements. They serve as the basis for aligned series of trade documents; copies of masters can be used directly for the production of documents: such copies are called "master forms".

<u>Aligned national standard forms</u>: Nationally standardized forms, which are adapted to the needs of the relevant country. They are often based both on national layout keys/masters and on specialized or sectoral layout keys and are designed for use within an aligned series of trade documents.

Aligned company masters and forms: Masters established by individual companies using the one-run method for completion of trade documents, and all relevant forms needed for a trade transaction – other than mandatory international and national standard forms – adapted to the particular needs of the company concerned, with pre-printed company names and logotype, etc.

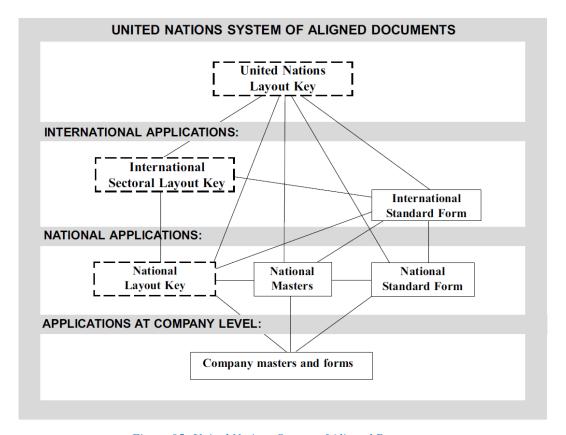


Figure 05: United Nations System of Aligned Documents

The hierarchy in the illustration depicts layout key standards with interrupted lines (---); these serve as the basis for the design of forms at the UN, international sector and national levels. The standards are NOT operational documents but are constructs used to identify where the data fields (including the Free Text Area) and the individual data elements should be placed on the subsidiary forms. The data elements required to populate the derived forms are identical with the UNLK standard, or synonymous with the UNLK or are additional to the UNLK to meet either regulatory obligations, or administrative requirements, or specific business needs

In the illustration the full line indicates international standard forms, national masters, national standard forms and company (Business) masters and forms to be used for the design and completion of operational documents and standard or other aligned forms. For ease of reference and to provide a visual representation of the layout key standard, a Master Document has been produced ay the UN level. However, once again it is a construct to assist form designers in producing operation forms at the subsidiary levels.

In principle, no form can be designed without taking into account the existence of a layout key constructs, master or standard form at a higher level; conversely, it would be possible for a company to design an aligned form directly on the basis of the UNLK if there were no applicable layout keys, masters or standard forms at the intermediate levels.

The illustration demonstrates the way the Layout Keys act as the base format for the development of aligned forms but they are not used operationally. The derived 'Master Documents' are used to design the individual operational forms.

In principle an aligned form should be designed by taking into consideration the existence of a Layout Key Master Document. However, an organization could design an aligned form directly from the Layout Key if no applicable mandatory Master Document or standard exists.

The hierarchical approach has been used in past implementations of an aligned series of trade forms with a proven track record of success. To design the align forms successfully, experience has shown

- 388 they should be divided into categories or 'families' such as transport, commercial transactions, bank,
- insurance... Specialized trade sectors should be identified as relevant for the development of sectoral
- alignment guidance for the design of aligned forms.

391 5. NATIONAL & SECTORAL APPLICATIONS

392 5.1 International Sectoral Applications

- The following sectors or specialized application areas have been identified as being relevant for the establishment of sectoral alignment guidelines:
 - A. Commercial transactions sector: includes documents applied between commercial parties in the production, sale and purchase phases of a transaction. Sub-divided into:
 - B. Payment sector: Includes documents related to the requirements of banks to ensure payment;
 - C. Transport and related services: Includes documents relative to the physical international transport of goods, including insurance. Sub-divided into:
 - a. Forwarding and cargo handling ("Intermediary services")
 - b. Transport
 - c. Insurance
 - D. Official controls: Includes documents relevant to government authorities to control the international flow of goods.
- The UNLK model, being split in four sections, the top two (upper left and upper right) will be constant among all of these families of documents. The central section (concerning goods details), will be specific to each family. The bottom (free disposal section) will be specific to each document within the family.
- 409 From these International sectoral applications, International Standard Forms have in many cases been
- developed and are presented in Annex 01. The base information requirements for each of these is
- 411 exposed with the pertinent alignments to the UNTDED as well as the physical location on the pertinent
- 412 standard forms.

395

396

397

398

399

400

401

402 403

404

413 5.2 National Applications

- The adoption of the UNLK standard would commit a country (or a trade and industry sector) to
- 415 undertake a national application project. The usual starting point for implementation is to review the
- 416 master constructs and standard aligned forms at the hierarchical levels above the national level. This
- 417 approach informs the implementers of the design rules for national trade forms. Equally it provides a
- ready set of aligned trade documents already in use to assist the country to meet the international and
- regional regulatory requirements, administrative procedures and business processes.
- 420 After completion of the initial review task, the implementing team should progress to developing the
- 421 national construct. The team should also determine whether a visual representation of the construct is
- 422 prepared as a national master document to explain and promote the proposed aligned document
- 423 standard. identifying
- Previous implementations have shown the best way of achieving a national construct is to take an
- inventory of existing forms used in the domestic and international trade transaction by national traders.
- 426 From the inventory, documents can be selected for conversion to the UNLK standard.
- 427 In parallel to the survey, the implanting team should consult with government and the trading
- 428 community about specific forms that must be retained to meet national legal obligations and ensure the
- 429 continuing efficient and effective operation of national business processes for the domestic and
- international markets. The forms can then be converted to the aligned series of trade document based
- on the national master construct (and where developed the National Master Document). The result
- should be that these national forms can take their place in an ever-increasing repository of trade
- documents aligned to the UNLK standard.
- The most common reason for the development and design at a national level is the way a country
- conducts its export and import procedures for the facilitation and control of national traders and
- businesses involved in the international trade transaction. As an example to facilitate the smooth and

- swift flow of goods through the port environment, a country might introduce a specific form to provide
- Export Cargo Shipping Instruction. An exporter would be required to complete the form for presentation
- 439 to the freight forwarder (or logistics services provider) and subsequently to the port operator and port
- services provider such as stevedore, wharfinger, or terminal or berth operator.
- 441 Other examples could be need for a certificate of value or origin to be included on the commercial
- invoice; the need for the introduction of a Packing List; the need for a Credit Note to cover short-
- shipments or missed shipment date; a specific application form to apply for a license or permit to export
- or import goods, and the need for a specific document to present payment instruments (for example a
- Documentary Credit) to expedite the payment method.
- The examples are not exhaustive but are quoted to encourage a comprehensive review of the national
- trade process at both the domestic and international level. From the description of the Export Cargo
- Shipping Instruction example and the other instances quoted above, a country should be able to conduct
- a review to identify similar unique documentary requirements for design to the national UNLK
- 450 standard.

451 6. APPLICATION OF ELECTRONIC DOCS

- There are currently two aspects of an electronic version of UN Layout Key (UNLK). On the one hand
- going from the data on a paper-based UNLK document to an electronic message which contains the
- same data or vice-versa. And on the other hand, rendering a visual equivalent of the paper-based format
- described above through a computer application.

456 6.1 Electronic data

- 457 Electronic data message is defined by the United Nations Commission on International Trade Law
- 458 (UNCITRAL) as: "information generated, sent, received or stored by electronic, optical or similar
- means including, but not limited to, electronic data interchange (EDI), electronic mail, telegram, telex
- or telecopy"²
- Data fields need to be clearly defined in order to ensure a constant usage whether to be used as a paper-
- based UNLK or an electronic equivalent. <u>Box completion guides</u> (as detailed in Annex 1) need to be
- very specific as to what information is expected in each data field. This should be done, as explained in
- section 3 above, with reference to an internationally defined semantic base; here the UNTDED is
- suggested for this foundational layer of data requirements.
- Once this essential work has been completed, the link between a paper-based UNLK and an electronic
- 467 message can be fluid in either direction, no matter what message exchange syntax is used. The key is
- 468 to understand the data in the same way whether it is paper-based or electronic.

469470

6.2 Electronic visual on a computer screen or equivalent

- 471 A computer screen or equivalent allows more freedom in the visual rendering of the information. The
- 472 Image Area as defined in section 2 above is limited by the size of the paper which has been chosen for
- 473 UNLK (A4 or 210mm x 297mm).
- 474 Rendering this Image Area on a computer screen or other device presents multiple options which the
- 475 implementer can consider. These options include expanding the Image Area vertically and/or
- 476 horizontally, using the scroll function downwards and/or left-right. Another very useful option can be
- 477 to provide the field headings in multiple languages. The horizontal presentation can also be an elastic
- 478 rendition which could be reduced or enlarged in size. Code lists can also be represented with drop-down
- boxes to help fill in the data.
- In all of these options, however, there are a few points which should be respected in order to keep in
- 481 line with the principles of UNLK. The proportional size of the base <u>Standard Box</u> should be respected
- in the horizontal and vertical representation. The base proportion described in section 2 above (8.48mm
- by 22.86mm) was conceived in order to hold eight boxes of equal size horizontally and thirty-three lines

² "UNCITRAL Model Law on Electronic Signature", United Nations, New York, 2002, page1.

of boxes vertically. This basis of having eight equally sized columns horizontally and thirty-three equally sized lines vertically should be respected. If the columns need to be made smaller for the visual representation on a screen, they should constantly show eight equally sized based columns. Likewise, if the lines are made larger for visual representation purposes, then there should be thirty-three equally sized base lines.

As a logical extension of this rule of proportionality, if multiple base <u>Standard Boxes</u> are grouped together on the UNLK, grouping for example four columns and three lines, this should always be counted as four base columns for the width which will need to be proportional to the four other columns on the same line. The same would apply for the lines (this <u>data field</u> should always be counted as three lines which will be proportional to the thirty other lines).

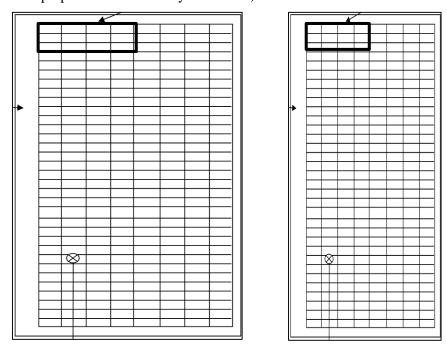


Figure 06: Example of proportionality of rows and columns when rendered in an elastic rendition.

6.3 Electronic visual on a mobile device

Mobile devices come in a wide variety of screen sizes and form factors from smart phones to tablets. The operating software in these mobile devices facilitates the display of adjustable layouts. Thus, depending on the depending on the form factor, mobile screen can display document content which can scaled to size horizontally and vertically.

- Mobile devices present a set of unique advantages in the handling of electronic documents. In displaying electronic documents on a mobile device, the designers must beat in mind the form factor, which allows limited number of document components.
- For mobile devices to be used as a reader of e-documents, the document needs to be broken down into meaningful units of data, based on logical groupings, based on the UNLK and UN CCL.
- When used for updating e-documents the small form factor on mobile devices forces software developers to work on design principles that minimize the need for data entry by users. Thus the software developer explores all opportunities to fetch equivalent data fields from aligned documents, master data and other existing data sources.

6.4 Electronic data rendered into a printed form

- Even if entered into a computer or other device, it may be necessary to print a paper rendition of the information which has been a pure electronic message, or that has been entered and portrayed on a screen or equivalent.
- In this case, the printed version should be done on an A4-size paper according to the technical specifications explained above in section 2 and according to the UNLK design specific to the document.

519 comp 520 521 The to 522 page 523 exam; 524 preser 525 526 First p 527 1 528 529 530 2 531 532 533 534 3 535 536 4 537 538 5	template should be comprised of at least two page with the visual representation of the UNLK wo imples for the Root model of the UNLK as well as sented in the following pages. t page: 1. FAMILY • To indicate on what level this docum • Example: "This document is based of the unit	ges, which would include information below (the uld be highly recommended, but optional). Some the base international sectoral UNLK models are sent is being based. In the Commercial Transaction Sector UNLK." documents which would be based on this UNLK given document KEYS ents which are directly based on this layout key D FORMS
519 comp 520 521 The to 522 page 523 exam 524 preser 525 526 First p 527 1 528 529 530 2 531 532 533 534 3 535 536 4 537 538 5	template should be comprised of at least two page with the visual representation of the UNLK wo imples for the Root model of the UNLK as well as sented in the following pages. I. FAMILY To indicate on what level this docum Example: "This document is based of the under the cases of the describing the different use cases of model, or describing the exact use case of the games." EXISTING INTERNATIONAL LAYOUT Formula and the case of the games.	ges, which would include information below (the uld be highly recommended, but optional). Some the base international sectoral UNLK models are sent is being based. In the Commercial Transaction Sector UNLK." documents which would be based on this UNLK given document KEYS ents which are directly based on this layout key D FORMS
521 The to page 523 example 524 preserved 525 526 First preserved 527 1 528 529 530 2 531 532 533 534 3 535 536 4 537 538 539	e with the visual representation of the UNLK wo mples for the Root model of the UNLK as well as sented in the following pages. t page: 1. FAMILY • To indicate on what level this docum • Example: "This document is based of the grade of	uld be highly recommended, but optional). Some the base international sectoral UNLK models are sent is being based. In the Commercial Transaction Sector UNLK." documents which would be based on this UNLK given document KEYS ents which are directly based on this layout key D FORMS
522 page 523 exam 524 preser 525 526 First p 527 1 528 529 530 2 531 532 533 534 3 535 536 4 537 538 5	e with the visual representation of the UNLK wo mples for the Root model of the UNLK as well as sented in the following pages. t page: 1. FAMILY • To indicate on what level this docum • Example: "This document is based of the grade of	uld be highly recommended, but optional). Some the base international sectoral UNLK models are sent is being based. In the Commercial Transaction Sector UNLK." documents which would be based on this UNLK given document KEYS ents which are directly based on this layout key D FORMS
526 First p 527 1 528 529 530 2 531 532 533 534 3 535 536 4 537 538 5	 FAMILY To indicate on what level this docum Example: "This document is based of the second of	n the Commercial Transaction Sector UNLK." documents which would be based on this UNLK given document KEYS ents which are directly based on this layout key D FORMS
527 1 528 529 530 2 531 532 533 534 3 535 536 4 537 538 5	 FAMILY To indicate on what level this docum Example: "This document is based of the second of	n the Commercial Transaction Sector UNLK." documents which would be based on this UNLK given document KEYS ents which are directly based on this layout key D FORMS
228 329 330 2 331 332 333 334 3 335 336 4 337 338 5	 To indicate on what level this document. Example: "This document is based of the second of the second	n the Commercial Transaction Sector UNLK." documents which would be based on this UNLK given document KEYS ents which are directly based on this layout key D FORMS
	at full page: UNLK form	· · · · · · · · · · · · · · · · · · ·
542		
	owing pages (we may want to make these page. er to have room for the table below):	s a type 'landscape' instead of type 'portrait' in
	6. BOX COMPLETION GUIDE (DATA ELEN 1. Those Identical with the UNLK 2. Those Synonymous with the UNLK 3. Additional to the UNLK Each of these should be referenced with:	MENTS INCLUDED)
Field code		ition Physical location on UNLK

556	Rec1 Annex 1-root: United Nations Layout Key (UNLK) - root model
557	
558	1. FAMILY
559	This is the root model for all documents based on the UNLK.
560	
561	2. SCOPE
562 563	This is the root model of the UNLK and all documents should be based on this according to the guidelines of UN Recommendation 1.
564	
565	3. EXISTING INTERNATIONAL LAYOUT KEYS
566 567	All documents based on the UN Recommendation 1 UNLK should be based on this root model or on an International Sectoral Layout Key or a National Layout Key.
568	
569	4. EXISTING INTERNATIONAL STANDARD FORMS
570 571	All standard forms based on the UN Recommendation 1 UNLK should be based on this root model or on an International Sectoral Layout Key or a National Layout Key.
572	
573	5. PARTICULAR ALIGNMENT CONSIDERATIONS OR PROBLEMS
574 575 576 577 578 579	The information on this form may be interpreted differently depending on the actual document. The fields might maintain the same titles, but the semantic meaning of these may vary depending on which document is being used. In these cases, the UN/CCL ID and the UN/EDIFACT ID are not provided. These references are provided within the International sectoral UNLK models. (an example is "reference" which would be more specific in the UN/CCL and UN/EDIFACT depending on whether it is a Bill of Lading, an Invoice, an Insurance form or other
580	
581	
582	
583	

			LAVOUTE	EY FOR TRADE	DOCUMENTO	
(α)	Consignor (Exporter)		Date: Referen		DOCUMENTS	•
9.10			E^1	2		
	Α					
	Consignee		Buyer (if other	than consignee! o	r other address	
	В		Г	Б		
			L	F		
	Notify or delivery address		Country whence	e consigned	1	
	С		Country of origi	G	Country of destin	nation
				Н	Odd my di death	I
	Transport details			ery and payment		
			J^1	J^2		
	D					
	Shipping marks: Container No.	Number 2 hind of analysis of a		T- 1		1-
		Number & kind of packages; Goods of		Commodity No.	Gross weight	Cube
	K^1 K^2	K^3 K^4	\mathbf{K}^5	L	M	N
					Net quantity	Value — —
						P
					О	P
-						
1						
-						
				Place and date o	f issue; Authentical	tion
				Q^1 Q	Q^3	7
					Ų	J
				I		

THOSE IDENTICAL WITH THE UNLK

Field code	Field heading	UNTDED	Semantic definition	Physical location on UNLK
A	Consignor (Exporter)	3336	Consignor. Party Identification. Text	an35 x5; L04-08, P 09-44
			Name of the party consigning goods as stipulated in the transport contract by the party ordering transport	
В	Consignee	3132	Consignee. Party Identification. Text	an35 x5; L 10-14, P 09-44
			Name and address of party to which goods are consigned.	
С	Notify Delivery	3144	Delivery Party. Party Identification. Text	L 15, P 27-44
	address		Name and address of party to which goods should be deliverd, if not identical with consignee such as the place where a container is to be, or has been, positioned.	
		3180	Notify Party. Party Identification. Text	an35 x3; L16-18, P 09-44
			Name and address of a party to be notified.	
D	Transport details	8012	Consignment. Transport. Text	an35 x3; L20-22; P 09-44
			Transport Information for commercial purposes (generic term)	
E^1	Date	2006	Document. Issue Date Time. Text	L 04; P 45-62
			Date that a document was issued and when appropriate, signed or otherwise authenticated, in figures and words.	
E ²	Reference number	1154	Reference. Identifier Identifies a reference.	an35 x2; L 06-07, P 45-80
F	Buyer or other	3002	Buyer. Party Identification. Text	L 10-14, P 45-80

			Name and address of a party to which merchandise of services are sold.	
G	Country whence consigned	3220	Exportation Country. Name. Text Name of country from which a consignment of goods was initially exported to the importing country without any commercial transaction taking place in intermediate countries. Syn.: country whence consigned. Country of despatch: country form which goods are despatched between countries of a Customs	L 16; P 45-61
H	Country of origin	3238	Union. Consignment. Origin Country Name. Text Name of the country in which the goods have been produced or manufactured, according to criteria laid down for the application of the Customs tariff or quantitative restrictions, or any measure related to trade.	L18; P 45-62
I	Country of Destination	3216	Name of the country to which the goods are to be delivered to the final consignee or buyer.	L 18; P 63-79
J^1	Terms of delivery	4052	Trade Term. Description. Text Free form description of delivery or transport items	an35 xn; L 20 P 49-80
J^2	Terms of payment	4276	Payment Term. Text Free form description of the conditions of payment between the parties to a transaction.	an35 x10; L29-54 P 45-80
K ¹	Shipping marks	7102	Goods Item. Shipping Marks. Text Free form description of the marks and numbers on a transport unit or package.	an17; L 28-64; P 09-26

K ²	Container no.			
K ³	No. packages	7224	Package. Quantity Number of individual items packaged in such a way that they cannot be divided without first undoing the packing.	L 28-51; P 27-33
K ⁴	Kinds of packages	7064	Package Type. Text Description of the type of packaging of an item.	an17; L 28-64; P 34-51
K ⁵	Description of goods	7002	Goods Item. Description. Text Plain language description of the nature of a goods item sufficient to identify it for customs, statistical or transport purposes.	an26 xn; L28-50; P 34-60
L	Commodity number	7357	Goods Item. Type. Code Code specifying a type of goods for Customs, transport or statistical purposes (generic term).	L 28-50; P 52-62
M	Gross weight	6292	Goods Item. Gross Weight. Measure Weight (mass) of goods including packaging but excluding the carrier's equipment.	L 28-52; P 63-74
N	Volume	6322	Goods Item. Gross Measurement Cube. Measure Measurement normally arrived at by multiplying the maximum length, width and height of pieces of package or transport equipment. Also known as cube.	L 28-38; P 72-80
O	Net quantity	6160	Net Weight. Measure Weight (mass) of goods including any packaging that normally going with the goods.	L 28-34; P 63-71
P	Value	5032	Goods Item. For Customs Declared Value. Amount Amount declared for customs purposes of those	

			goods in a consignment which are subject to the same tariff/statistical heading, country information and duty regime.	
Q ¹	Place of issue	3410	Document. Issue Location. Text Name of the location where a document was issued and when appropriate, signed or otherwise authenticated.	
Q ²	Date of issue	2006	Document. Ussue Date Time. Text Date that a document was issued and when appropriate, signed or otherwise authenticated, in figures and words.	L 04; P 45-62
Q ³	Authentication	4426	Document. Authentication. Text Prof that a document has been authenticated indicating where appropriate the authentication party.	L62-64; P 09-44

THOSE SYNONYMOUS WITH THE UNLK

Field	Field heading	UNTDED	Semantic definition	Physical location on UNLK
code				

Not applicable for the root UNLK model.

ADDITIONAL TO THE UNLK

Field	Field heading	UNTDED	Semantic definition	Physical location on UNLK
code				

Not applicable for the root UNLK model.

Rec1 Annex 1-A: International Sectoral UNLK – Commercial transaction sector

599600

- 601 1. FAMILY
- This is the root model for all commercial transaction documents based on the UNLK. It is based on the
- 603 UNLK root model (annex 1-root)

604

- 605 2. SCOPE
- This sector includes all documents exchanged between partners in international trade for the invitation
- to tender, through the exchange between offeree (prospective seller) and offeree (prospective buyer) to
- the conclusion of a contract. The relevant identified documentary functions in this sector are usually
- separated into two areas related to the originators of the documents namely, the buyer and the seller;
- 610 contract documents are common to both but are referred to the sales area since they are often prepared
- by the seller.
- The Commercial Invoice is not included here as it is presented separately in UNECE Recommendation
- 613 number 6.

614

615616

3. EXISTING INTERNATIONAL LAYOUT KEYS

- Layout Key for commercial invoices (UN/ECE/FAL/Rec No 6)
- Layout Key recommended by the ECE, aligned to the UNLK

618 619

620

4. EXISTING INTERNATIONAL STANDARD FORMS

- 210 Enquiry/Request for quote/Offer invitation
- 310 Offer/Quotation
- 622 220 Order
 - 320 (Acknowledgement of order/Pro forma invoice)
- 351 Despatch Advice

625626

623

5. PARTICULAR ALIGNMENT CONSIDERATIONS OR PROBLEMS

- The establishment of a contract in international trade involves the exchange of documents created in
- different countries where national masters or layout keys may have been introduced for exports as well
- as for imports, and where a layout conflict may arise when aligned documents from one country's export
- series are confronted with those from another country's import series.
- It is generally accepted practice, also put forward within the ISO, to place the name of the issuer of a
- document in the top left-hand corner of the document concerned. In the initial stage of a trade
- transaction, a party (prospective buyer) approaches one or more other parties (prospective sellers)
- asking for price quotations. This is often done by letter, but a form may have been designed for this
- specific purpose.
- Although it may not be possible, or even justified, to introduce a one-run system at this preliminary
- stage of a trade transaction, alignment of the forms involved offers many benefits of a general nature,
- such as easier comparison of those documents which have been aligned to the same basic layout.
- However, strict adherence to the UNLK by inserting names of parties at a stage before a contract has
- been concluded may create undesirable deviations from the general documentation standards of
- practices applied in the country concerned. The substitution of names of parties such as "Issuer of
- 642 tender invitation", "Offerer" and "Supplier" in the corresponding places in the Layout Key illustrates
- 643 this.

It may therefore have to be accepted that the documents issued prior to the establishment of a contract, either as a separate document or through the issue of Confirmation of Order, may show the name of the same party in different places, depending on the function of the document. The exception is the name of the consignee, which should always appear in its allotted place according to the Layout Key.

652653

THOSE IDENTICAL WITH THE UNLK

Field code	Field heading	UNTDED	Semantic definition	Physical location on UNLK
В	B Consignee	Consignee 3132	Consignee. Party Identification. Text	an35 x5; L 10-14, P 09-44
			Name and address of party to which goods are consigned.	
С	Notify Delivery	3144	Delivery Party. Party Identification. Text	L 15, P 27-44
	address		Name and address of party to which goods should be deliverd, if not identical with consignee such as the place where a container is to be, or has been, positioned.	
D	Transport	8012	Consignment. Transport. Text	an35 x3; L20-22; P 09-44
	details		Transport Information for commercial purposes (generic term)	
E1	Date	2006	Document. Ussue Date Time. Text	L 04; P 45-62
			Date that a document was issued and when appropriate, signed or otherwise authenticated, in figures and words.	
F	Buyer or other	3002	Buyer. Party Identification. Text	L 10-14, P 45-80
			Name and address of a party to which merchandise of services are sold.	
Н	Country of origin	3238	Consignment. Origin Country Name. Text	L18; P 45-62
			Name of the country in which the goods have been produced or manufactured, according to criteria laid down for the application of the Customs tariff or quantitative restrictions, or any measure related to trade.	

I	Country of Destination	3216	Name of the country to which the goods are to be delivered to the final consignee or buyer.	L 18; P 63-79
J1	Terms of delivery	4052	Trade Term. Description. Text Free form description of delivery or transport items	an35 xn; L 20 P 49-80
J2	Terms of payment	4276	Payment Term. Text Free form description of the conditions of payment between the parties to a transaction.	an35 x10; L29-54 P 45-80
K1	Shipping marks	7102	Goods Item. Shipping Marks. Text Free form description of the marks and numbers on a transport unit or package.	an17; L 28-64; P 09-26
K3	No. packages	7224	Package. Quantity Number of individual items packaged in such a way that they cannot be divided without first undoing the packing.	L 28-51; P 27-33
K4	Kinds of packages	7064	Package Type. Text Description of the type of packaging of an item.	an17; L 28-64; P 34-51
K5	Description of goods	7002	Goods Item. Description. Text Plain language description of the nature of a goods item sufficient to identify it for customs, statistical or transport purposes.	an26 xn; L28-50; P 34-60
L	Commodity number	7357	Goods Item. Type. Code Code specifying a type of goods for Customs, transport or statistical purposes (generic term).	L 28-50; P 52-62
Q1	Place of issue	3410	Document. Issue Location. Text Name of the location where a document was issued and when appropriate, signed or otherwise authenticated.	
Q3	Authenticat°	4426	Document. Authentication. Text Prof that a document has been authenticated indicating where	L62-64; P 09-44

appropriate the authentication	
party.	

655 THOSE SYNONYMOUS WITH THE UNLK

Field code	Field heading	UNTDED	Semantic definition	Physical location on UNLK
	Seller	3346	Seller. Party Identification. Text	an70; L 04-08; P 09-44
			Name and address of a party selling merchandise or services to a buyer	
	Contract No.	1296	Contract Document. Identifier	an17; L 04; P 63-80
			Identifier of a contract concluded between parties such as between buyer and seller	
	Contract Date	2326	Contract Document. Issue Date Time. Text	L 04; P 45-62
			Date on which a contract is issued, in figures and words	

ADDITIONAL TO THE UNLK

Field code	Field heading	UNTDED	Semantic definition	Physical location on UNLK
	Order No.	1022	Order Document. Buyer Assigned. Identifier	L 04. P 63-80
			Identifier assigned by the buyer to an order.	
	Order Date	2010	Order Document. Issue Date Time. Text	L 04; P 45-62
			Date when an order is issued, in figures and words.	
	Time of delivery	2138	Delivery. Promised Before Date Time. Text	L 22; P 45-80
			Date and optionally time by which the merchandise should be delivered to the buyer, as agreed between the seller and the buyer (generic term) in figures and words.	
	Order amount	5060	Contract. Total Amount. Amount	
			Total value of a contract.	

Unit 1	price	5110	Line Item. Unit Price. Amount Price per unit of quantity on which an article item amount is calculated.	L 36-46; P 64-71
Offer	amount	5210	Quotation. Total Amount. Amount Total monetary amount of a quotation.	
Contramou		5390	Order. Amount Total amount of an order	
Quan	tity			
Buyer	r's ntication			
Seller authe	r's ntication			
States to condi	ments as general tions			

Rec1 Annex 1-B: International Sectoral UNLK – Payment sector

660661

- 662 1. FAMILY
- This is the root model for all payment sector documents based on the UNLK. It is based on the UNLK
- root model (annex 1-root)

665

- 666 2. SCOPE
- This sector includes documents exchanged between partner in international trade and their banks, and
- between banks, for payments related to commercial transactions. The main documentary functions can
- be categorized as follows:
- Instructions (or applications) from customers to banks concerning a payment to be effected.

 Instructions for bank transfer; Application for banker's draft; Application for banker's guarantee; Collection order; Documentary credit application; Documents presentation form.
 - Advice or information from banks to customers or to beneficiaries of payments. Collection payment advice; Documentary credit payment, acceptance or negotiation advices; Documentary credit; Banker's guarantee.
- 676 Information exchange between banks.

It should be borne in mind that alignment (for inclusion of a document in an aligned series and completion using one-run systems) is of interest mainly for those documents that are prepared by a bank's customer and relate to a particular shipment.

679680

681

682

683 684

685

687

688

673 674

675

677

678

3. EXISTING INTERNATIONAL LAYOUT KEYS

- Collection order (International Chamber of Commerce ICC)
 - Layout keys recommended by the ICC, aligned to the UNLK
- Documentary credit application (ICC)
 - o Layout key recommended by the ICC, aligned to the UNLK
- Documentary credit (ICC)
 - Layout key recommended by the ICC, aligned to the UNLK to the extent relevant; it should be borne in mind that Documentary credits are not issued by traders and are therefore not included in one-run systems.

689 690 691

4. EXISTING INTERNATIONAL STANDARD FORMS

692 None.

693 694

5. PARTICULAR ALIGNMENT CONSIDERATIONS OR PROBLEMS

695 The documents belonging to the first category mentioned above are obvious candidates for inclusion in one-run systems. Although most banks provide their own (non-aligned) forms for banking instructions, 696 697 traders frequently design aligned versions for their one-way systems, including instructions of their choice. However, banks usually transmit these instructions in the form of a Collection Order, to their 698 699 correspondents and in some cases the practice is merely to pass on the document received from a client 700 with certain additional notations. This is an argument for alignment also of the bank-to-bank Collection 701 orders, and for the introduction of standard forms suitable for inclusion in national aligned series of 702 trade documents; it is the main reason behind the ICC project to recommend layout keys for the purpose. 703 Similar reasoning applies to the Application for documentary credits for which the ICC has already

recommended a layout key.

- Only few of the UNLK data elements are required in these forms, which include a large number of payment-related additional data elements. This means that, in most cases, additional entries need to be made after the initial reproduction process. To a large extent, these additional entries take the form of validations of check-box alternatives.
- An alignment conflict may arise with regard to some bank-to-bank documents, particularly those which are established on the basis of aligned documents received from clients.
- It would seem logical to adhere strictly to the UNLK, e.g. in the designing of forms for Documentary credits, on the basis of the aligned form Documentary credit application.
- However, this would result in the name of the beneficiary being shown where the issuing bank would expect to print its own name, in accordance with general practice, and concern has been expressed that
- this might cause confusion in inter-bank relations where this general practice prevails. Moreover, the
- applicant's name might appear in different positions, depending on whether he is buyer as well as consignee.
- Experience may result in reconsideration of these anomalies; in the meantime, designers should be aware of the possible implications for their aligned series.

- 8. BOX COMPLETION GUIDE (DATA ELEMENTS INCLUDED)
- 724 (A= Documentary credit application; C= Documentary credit; O= Collection Order)

726

THOSE IDENTICAL WITH THE UNLK

Field code	Field heading	UNTDED	Semantic definition	Physical location on UNLK
D	Transport details	8012	Consignment. Transport. Text	an35 x3; L20-22; P 09-44
			Transport Information for commercial purposes (generic term)	
E1	Date	2006	Document. Issue Date Time. Text	L 04; P 45-62
			Date that a document was issued and when appropriate, signed or otherwise authenticated, in figures and words.	
Q1	Place of issue	3410	Document. Issue Location. Text	
			Name of the location where a document was issued and when appropriate, signed or otherwise authenticated.	

727

728

729 THOSE SYNONYMOUS WITH THE UNLK

Field code	Field heading	UNTDED	Semantic definition	Physical location on UNLK
	Number	1172	Documentary Credit. Identifier	an17; L 04; P 63-80
			Reference number to identify a documentary credit.	
	Advising bank's reference no.			
	Applicant	3132	Consignee. Party Identification. Text Name and address of party to which goods are consigned.	an35 x5; L 10-14, P 09-44
		3002	Buyer. Party Identification. Text	L 10-14, P 45-80

		Name and address of a party to which merchandise of services are sold.	
Beneficiary	3336	Consignor. Party Identification. Text	an35 x5; L04-08, P 09-44
		Name of the party consigning goods as stipulated in the transport contract by the party ordering transport	
	3030	Exporter. Party Identification. Text	an35 x5; L04-08, P 09-44
		Name and address of party who makes, or on whose behalf the export declaration is made, and who is the owner of the goods or has similar rights of disposal over them at the time when the declaration is accepted.	
Principal	3336 3030	Consignor. Party Identification. Text	an35 x5; L04-08, P 09-44
		Name of the party consigning goods as stipulated in the transport contract by the party ordering transport	
	3030	Exporter. Party Identification. Text	an35 x5; L04-08, P 09-44
		Name and address of party who makes, or on whose behalf the export declaration is made, and who is the owner of the goods or has similar rights of disposal over them at the time when the declaration is accepted.	
Reference, principal	1154	Reference. Identifier Identifies a reference.	an35 x2; L 06-07, P 45-80
Drawee /	3132	Consignee. Party	an35 x5; L 10-14, P 09-44
Consignee		Identification. Text Name and address of party to which goods are consigned.	
Drawee if not consignee	3002	Buyer. Party Identification. Text	L 10-14, P 45-80

		Name and address of a party to which merchandise of services are sold.	
Goods (brief desc. without excessive detail)	7002	Goods Item. Description. Text Plain language description of the nature of a goods item sufficient to identify it for customs, statistical or transport purposes.	an26 xn; L28-50; P 34-60
Goods			
FOB / C&F / CIF / other	2138	Delivery. Promised Before Date Time. Text	L 22; P 45-80
terms		Date and optionally time by which the merchandise should be delivered to the buyer, as agreed between the seller and the buyer (generic term) in figures and words.	
Name, stamp and	4426	Document. Authentication. Text	L62-64; P 09-44
authorized signature of applicant		Prof that a document has been authenticated indicating where appropriate the authentication party.	
Place, date and	3410	Document. Issue Location. Text	
authentication of principal		Name of the location where a document was issued and when appropriate, signed or otherwise authenticated.	
	4426	Document. Authentication. Text	L62-64; P 09-44
		Prof that a document has been authenticated indicating where appropriate the authentication party.	

ADDITIONAL TO THE UNLK

Field code	Field heading	UNTDED	Semantic definition	Physical location on UNLK
	Documents to be presented by the beneficiary			

Documents			How is this different from above
Date of this application			
Date and Place of expiry (of the credit)	2210	Documentary Credit Document. Effective End Date Time.Text	L 10; P 45-80
		Date on which the validity of a documentary credit expires, in figures and words	
	3212	Documentary Credit Document. Expiry Location.Text Name of the place at which a documentary credit expires	L 08; P 45-80
Name of issuing bank	3320	Documentary Credit Issuing Bank. Party Identification.Text	an35 x5; L 04-08; P 09-44
		Name and address of a bank issuing a documentary credit	
Advising bank	3190	Documentary Credit Advising Bank. Party Identification.Text	
		Name and address of the bank advising of a documentary	
		credit to the beneficiary	
Remitting bank			
Collecting bank to be issued			
Drafts drawn on			
Credits to be available (with)			
Credit available with	3242	Documentary Credit Available Bank. Party Identification.Text	L 18; P 45-80
		Name and address of a bank at which the Documentary credit is available.	
Domicile			
Shipment / dispatch /	3214	Transport Means. Departure	

401-1	:	Location.Text	
taking i	in /		
at	/	Name of the port, airport or other type of location from which a means of transport is scheduled to depart or has departed	
For transportation	3258	Transport Means. Destination Location.Text	
to		Name of the port, airport or other type of location at which a means of transport is scheduled to arrive or has arrived	
Tenor			
Transferable credit			
Collection instructions			
Confirmation requested / no requested			
Partial shipments allowed / no allowed	ot		
Transshipmer allowed / no allowed			
Credit available for payment acceptance negotiation	or / /		
Credit available against presentation of documents . and your beneficiary's drafts	/		
	/ / in ot		
Documents to be presented		_	_

by the Beneficiary Documents to			
be presented within days			
Additional conditions			
Additional instructions			
Insurance covered by us	4210	Insurance. Action.Indicator Indication whether or not insurance has been effected through an intermediary of the issuer of a document.	
Amount	5450	Documentary Credit. Amount Amount of the documentary credit.	L 16; P 45-80

735 Rec1 Annex 1-C1: International Sectoral UNLK – Transport and related services

736 Transport is separated into three sections.

737

738 1. FAMILY

This is the root model for all documents related to "intermediary services" such as forwarding and cargo-handling services based on the UNLK. It is based on the UNLK root model (annex 1-root)

741

- 742 2. SCOPE
- This sector covers documents required in the procedures incidental to the transport and related to the interface between trading partners and carriers, i.e. those related to forwarding and handling of goods moving in international trade, including activities in terminals, warehouses and ports and payment for such intermediary services. The most important documentary functions can be categorized as follows:
 - instructions from customers to forwarders: Forwarding instructions;
 - goods receipts: Forwarder's certificate of receipt; Forwarder's warehouse receipt; Dock receipt; Warehouse (shed) receipt;
 - advice documents: Forwarder's advice to import agent; Forwarder's advice to exporter
 - authorizations and instructions: Delivery order; Handling order; Gate pass;
- administrative documents: Forwarder's invoice; Port charges documents.

In some cases, several functions are covered by a joint document set, e.g. a Shipping Note, provided by the consignor or his agent to the carrier.

755

756

747

748

749

750

751

3. EXISTING INTERNATIONAL LAYOUT KEYS

• Layout Key for Standard Consignment Instructions (UN/ECE Rec 22)

757 758

759760

761

762763

764

4. EXISTING INTERNATIONAL STANDARD FORMS

- Forwarding instructions FFI (FIATA)
 - Model form established by FIATA, aligned to the UNLK
- Forwarder's certificate of receipt FCR (FIATA)
 - o Model form established by FIATA, aligned to UNLK
 - Forwarder's warehouse receipt FWR (FIATA)
 - o Model form established by FIATA, aligned to UNLK.

765766767

5. PARTICULAR ALIGNMENT CONSIDERATIONS OR PROBLEMS

Freight forwarders often create their own aligned one-run systems, which may be different from the systems used by their clients. For example, forwarders sometimes design Forwarding instructions as reproducible masters, which clients are asked to fill in and the forwarder, after completion with additional entries, uses in his own one-run system for reproduction of the documents required.

- In addition to the procedural aspect of this practice, the design problem could be serious, bearing in mind that usually a number of forwarders are individually serving a large number of different clients.
- 774 It would therefore be advisable for forwarders to agree on a common layout, the pertinent features of
- which could be reflected in a national layout key or master.
- Similar considerations apply to other documents used for intermediary services. In many cases, it is
- possible to include these documents in the aligned series used by exporters and importers and to
- combine functions in sets of forms, of which integral parts serve various purposes in the procedures for
- cargo handling, port clearance, goods acceptance, etc. In most cases, local conditions vary to such an

- extent that any layout keys or standard forms need to be established on a local or, possibly, on a national
- 781 basis.
- 782 Shipping instructions issued by consignors are equivalent to Forwarding instructions; when separate
- forms are used, they should be aligned to each other.
- 784 The UNLK provides no space for the name of the Freight forwarder. In some applications where it
- suffices to indicate name (and place) of the forwarder, this is placed in the lower part of the consignor
- 786 (Exporter) field. Otherwise, the right-hand address field can be used, as the name of the Buyer is of no
- interest to the forwarder and the Buyer field is consequently not used in forwarding documents.
- Most forwarding instructions include indications of the various documents which are appended to the
- 789 instructions, such as Customs entries, certificates of origin, commercial invoices, transport documents,
- etc. These are often placed in a field in the lower left-hand part of the area for free disposal in the
- 791 UNLK; it is usual to design this field in the form of a grid with columns indicating the types of
- documents and horizontal fields showing the recipients and how many copies are to be distributed to
- each of them.

798

THOSE IDENTICAL WITH THE UNLK

Field code	Field heading	UNTDED	Semantic definition	Physical location on UNLK
A	Consignor (Exporter)	3336	Consignor. Party Identification. Text	an35 x5; L04-08, P 09-44
			Name of the party consigning goods as stipulated in the transport contract by the party ordering transport	
В	Consignee	3132	Consignee. Party Identification. Text	an35 x5; L 10-14, P 09-44
			Name and address of party to which goods are consigned.	
С	Notify Delivery	3144	Delivery Party. Party Identification. Text	L 15, P 27-44
	address		Name and address of party to which goods should be deliverd, if not identical with consignee such as the place where a container is to be, or has been, positioned.	
		3180	Notify Party. Party Identification. Text	an35 x3; L16-18, P 09-44
			Name and address of a party to be notified.	
Н	Country of origin	3238	Consignment. Origin Country Name. Text	L18; P 45-62
			Name of the country in which the goods have been produced or manufactured, according to criteria laid down for the application of the Customs tariff or quantitative restrictions, or any measure related to trade.	
I	Country of Destination	3216	Name of the country to which the goods are to be delivered to the final consignee or buyer.	L 18; P 63-79
J1	Terms of delivery	4052	Trade Term. Description. Text Free form description of delivery or transport items	an35 xn; L 20 P 49-80
К3	No. packages	7224	Package. Quantity	L 28-51; P 27-33

			Number of individual items packaged in such a way that they cannot be divided without first undoing the packing.	
K4	Kinds of packages	7064	Package Type. Text Description of the type of packaging of an item.	an17; L 28-64; P 34-51
K5	Description of goods	7002	Goods Item. Description. Text Plain language description of the nature of a goods item sufficient to identify it for customs, statistical or transport purposes.	an26 xn; L28-50; P 34-60
M	Gross weight	6292	Goods Item. Gross Weight. Measure Weight (mass) of goods including packaging but excluding the carrier's equipment.	L 28-52; P 63-74
	Net weight	6160	Net Weight. Measure Weight (mass) of goods including any packaging that normally going with the goods.	L 28-34; P 63-71
N	Volume	6322	Goods Item. Gross Measurement Cube. Measure Measurement normally arrived at by multiplying the maximum length, width and height of pieces of package or transport equipment. Also known as cube.	L 28-38; P 72-80
Q1	Place of issue	3410	Document. Issue Location. Text Name of the location where a document was issued and when appropriate, signed or otherwise authenticated.	
Q2	Date of issue	2006	Document. Issue Date Time. Text Date that a document was issued and when appropriate, signed or otherwise authenticated, in figures and words.	L 04; P 45-62

Q3	Authenticat°	4426	Document. Text	Authentication.	L62-64; P 09-44
			authenticated	cument has been indicating where he authentication	

THOSE SYNONYMOUS WITH THE UNLK

Field code	Field heading	UNTDED	Semantic definition	Physical location on UNLK
	Supplier / Shipper / Sender	3336	Consignor. Party Identification. Text Name of the party consigning goods as stipulated in the transport contract by the party ordering transport	an35 x5; L04-08, P 09-44
		3030	Exporter. Party Identification. Text Name and address of party who makes, or on whose behalf the export declaration is made, and who is the owner of the goods or has similar rights of disposal over them at the time when the declaration is accepted.	an35 x5; L04-08, P 09-44
	Consigned to order of	3132	Consignee. Party Identification. Text Name and address of party to which goods are consigned.	an35 x5; L 10-14, P 09-44
	Exporter's reference no. / Booking ref / Port account no / Reference	2006	Document. Issue Date Time. Text Date that a document was issued and when appropriate, signed or otherwise authenticated, in figures and words.	L 04; P 45-62
		1154	Reference. Identifier Identifies a reference.	an35 x2; L 06-07, P 45-80

ADDITIONAL TO THE UNLK

Fi	eld	Field heading	UNTDED	Semantic definition	Physical location on UNLK
co	de				

List of attachments	1346	Enclosed Document. Function Name Text	
		Name of an enclosed document function	
Number of original Bills	1067	Document. Originals Issued.Quantity	L 64; P 36-40
of Lading		Total number, in figures, of the originals of a document issued	
Receiving date	2126	Consignment. Actual Acceptance Date Time.Text	L 22; P 09-26
		Actual date on which a consignment of goods is taken over by the carrier at the place of acceptance, in figures and words	
Date of delivery	2138	Delivery. Promised Before Date Time. Text	L 22; P 45-80
		Date and optionally time by which the merchandise should be delivered to the buyer, as agreed between the seller and the buyer (generic term) in figures and words.	
Forwarder / Forwarding	3170	Freight Forwarder. Party Identification.Text	an35 x5; L16-18; P 09-44
agent / Import agent		Name and address of party undertaking forwarding of goods.	
Warehouse depositor	3004	Warehouse Depositor. Party Identification.Text	an35 x5; L 10-18; P 09-44
		Name and address of party depositing goods in a warehouse.	
Warehouse keeper, Shed operator,	3022	Warehouse Keeper. Party Identification.Text	an35; L 10-14; P 45-80
Berth operator, Terminal Operator,		Name and address of party taking responsibility for goods entered into a warehouse	
Cargo handling organization, Port			
administration			
Carrier	3126	Carrier. Party Identification.Text	L 10-14; P 45-80

		Name and address of party providing the transport of goods between named points	
Freight charges and costs payable to			
Berth, Dock, Shed, Warehouse	3156	Warehouse. Identification.Text Location of warehouse where a	an35 x3; L 46-18; P 45-80
		particular consignment has been stored.	
Place of receipt	3302	Transport Movement. Pre- carriage Receipt Location.Text	L 22; P 27-44
		Name of the place at which goods are to be, or have been, taken over for carriage prior to the main transport	
Place/Port of loading	3334	Consignment. Loading Location.Text	L 24; P 27-44
		Name of a seaport, airport, freight terminal, rail station or other place at which goods are loaded onto the means of transport being used for their carriage	
Place/Port of discharge			
Place of delivery	3246	Consignment. Delivery Location.Text	L 26; P 27-44
		The place at which the cargo leaves the custody of the carrier under the terms and conditions of the transport contract	
Place of transshipment	3424	Consignment. Transshipment Location.Text	
		Name of a place where goods are to be or have been transferred from one means of transport to another during the course of one transport operation	
Identification of means of transport	8212	Transport Means. Identifier.Text	L 24; P 09-26

		Name of a specific means of transport such as the vessel name	
Transport information	8012	Consignment. Transport.Text Transport information for commercial purposes (generic term).	an35 x3; L 20-22; P 09-44
Dangerous goods details	7254	Dangerous Goods. Technical Name.Text Proper shipping name, supplemented as necessary with the correct technical name, by which a dangerous substance or article may be correctly identified, or which is sufficiently informative to permit identification by reference to generally available literature.	
Amount	5082	Payment. Amount Actual amount paid, or to be paid	
Value insured	5011	Consignment. Insured Value.Amount Representation in figures of the total sum covered by an insurance for a particular consignment.	L 26; P45-80
Payment instructions			
Acceptance of goods			
Sender's instructions, formalities to be completed, number and nature of documents to be supplied, etc.	4284	Consignment. Documentary Instruction.Text Instructions given and declarations made by the sender to the carrier concerning Customs, insurance, and other formalities.	
Conditions of warehousing			

807 Rec1 Annex 1-C2: International Sectoral UNLK – Transport and related services

808 Transport is separated into three sections: Transport and related services (C1), Main transport (C2) and 809 Insurance (C3).

810 811

1. FAMILY

- This is the root model for all documents related to main transport services based on the UNLK. It is 812
- 813 based on the UNLK root model (annex 1-root)

814

2. SCOPE 815

- 816 This sector includes documents required for the transport of goods moving in international trade; those which are related to local, transport (cartage) and services connected with transport are dealt with 817 818 elsewhere. The documentary functions in the field of transport can be categorized as follows:
- 819
- contract documents: constituting or evidencing a contract of carriage, such as Universal (multipurpose) transport documents, Sea wavbills (Liner wavbills, Ocean wavbills, River 820 821 waybills), Bills of lading, Rail and Road consignment notes, Air waybills, Despatch notes for post parcels, Multimodal (combined) transport documents. Through bills of lading; 822
 - receipt documents: acknowledging receipt of goods for carriage; Mate's receipt, Acceptance certificates (waterways), Duplicate rail and road consignment notes; Certificate of transport;
 - contents documents: listing goods in transport units or means of transport; Cargo and Freight manifests, Bordereau, Container manifest (Unit packing list);
 - administrative and legal documents: Road list; Discharge report, Freight invoice; Letter of indemnity:
 - notification documents: Booking confirmation, Calling forward notice, Arrival notice, Notices of circumstances preventing delivery or transport, Delivery notice.

830 831

832

834

835

836

838

839

823

824 825

826

827

828 829

3. EXISTING INTERNATIONAL LAYOUT KEYS

- 833 Standard Bill of Lading (International Chamber of Shipping)
 - Layout key recommended by the ICS and applicable for direct and through bills of lading and sea waybills, and for combined transport bills of lading (although it should be noted that the latter deviate from UNLK and cannot be used in shipper-operated one run systems).
- 837 Standard Cargo and Freight Manifests (International Chamber of Shipping)
 - Layout keys recommended by the ICS, size ISO A3L, applicable to cargo and freight manifests, incorporating the image area and layout of the IMO Cargo Declaration (size ISO A4), partly aligned with Standard Bill of Lading.

840 841 842

843

844 845

846

847

848 849

850

851

853

4. EXISTING INTERNATIONAL STANDARD FORMS

- International Rail Consignment Note (CIM Convention)
 - Mandatory form, aligned to the UNLK
- International Road Consignment Note (CMR Convention)
 - o Recommended form, aligned to the UNLK
- Universal Air Waybill (IATA)
 - Mandatory form adopted by IATA, aligned to the UNLK
- Despatch Note for post parcels (World Post Convention)
 - Mandatory form laid down in the World Post Convention, aligned to the UNLK, size ISO a5L.
- 852 Negotiable FIATA Multimodal Transport Bill of Lading (FIATA-FBL)
 - Standard form established by FIATA, aligned to the UNLK

- Non-negotiable FIATA Multimodal Transport Way Bill (FIATA-FWB) 854
 - Standard form established by FIATA, aligned to the UNLK
 - Forwarders Certificate of Transport (FIATA FCT)
 - Standard form established by FIATA, aligned to the UNLK
 - Shippers Intermodal Weight Certificate (FIATA SIC)
 - Standard form established by FIATA, aligned to the UNLK

855

856

857 858

859

861

5. PARTICULAR ALIGNMENT CONSIDERATIONS OR PROBLEMS

- 862 Among transport documents, the Bill of Lading was the first to be aligned to the UNLK; the ICS Standard Bill of lading was introduced at the same time as the original ECE Layout key, in 1963. The 863 Standard Bill of lading was designed with a view to enabling inclusion of bill of lading forms in one-864 run systems operated by consignors/shippers. Problems in this respect arise mainly when shipping lines 865 deviate from the very precise print specification given in the ICS Recommendation.
- 866
- However, attention is drawn to the fact that the 1978 version of the ICS Recommendation contains a 867
- layout key for "Combined Transport Bill of Lading" which creates problems in consignor-based 868
- systems, owing to the relatively large fields set aside for "Place of acceptance" and "Place of delivery" 869
- 870 in an area which in most aligned series is used for other purposes.
- Transport documents carry relatively few UNLK elements but include a large number of additional data 871
- 872 elements, most of them related to the calculation of freight charges. This practice of calculating freight
- costs on the document, however, effectively prevents the rationalization of these documents, since 873
- methods of calculation differ according to mode of transport. 874
- 875 (The problem mainly affects documents for air, rail and road transport, as in maritime transport this
- custom has largely disappeared and freights are calculated and accounted for on separate documents.) 876
- 877 The possibilities of including transport documents – other than those for maritime transport – in one-
- 878 run systems are limited owing to the existence of complex international standard forms, made up as sets
- 879 of forms, which may not be separated at the completion stage.
- 880 Some particular, potential design problems have been identified in aligning transport documents to the
- 881 UNLK. One example relates to bills of lading where the field for transport details is lower than that of
- 882 the UNLK, the reason being that the top quarter of the UNLK field is intended for domestic surface
- 883 transport. Instead of leaving a framed-in, empty field in the Standard bill of lading, the lower limitation
- of the field for "Notify address" has been omitted. This is mainly for aesthetic reasons, although 884
- consignors who do not use master-based one-run systems obviously might use the "added" space as an 885
- 886 extension of the "Notify address" field.
- 887 The breakdown of the field for transport details differs between modes of transport. Bills of lading
- 888 specify the elements needed to determine the liability under the conditions of carriage, such as ports of
- 889 loading and discharge, name of vessel, etc. Air waybills specify airport of departure and of destination,
- flight number and date, etc. The result is that there is no common solution for all transport documents 890
- 891 which would make it possible to complete these documents from one master. This has consequences
- 892 also for documents in other sectors where transport details are required. However, this problem will
- 893 have to be solved before a Universal Transport Document can be introduced, and possible solutions are
- presently being studied and tested by practical application in some countries. 894

895

896

THOSE IDENTICAL WITH THE UNLK

Field code	Field heading	UNTDED	Semantic definition	Physical location on UNLK
В	Consignee	3132	Consignee. Party Identification. Text	an35 x5; L 10-14, P 09-44
			Name and address of party to which goods are consigned.	
С	Notify Delivery	3144	Delivery Party. Party Identification. Text	L 15, P 27-44
	address		Name and address of party to which goods should be deliverd, if not identical with consignee such as the place where a container is to be, or has been, positioned.	
		3180	Notify Party. Party Identification. Text	an35 x3; L16-18, P 09-44
			Name and address of a party to be notified.	
K1	Shipping marks	7102	Goods Item. Shipping Marks. Text	an17; L 28-64; P 09-26
			Free form description of the marks and numbers on a transport unit or package.	
K2	Container no.			
K3	No. packages	7224	Package. Quantity	L 28-51; P 27-33
			Number of individual items packaged in such a way that they cannot be divided without first undoing the packing.	
K4	Kinds of	7064	Package Type. Text	an17; L 28-64; P 34-51
	packages		Description of the type of packaging of an item.	
K5	Description of	7002	Goods Item. Description. Text	an26 xn; L28-50; P 34-60
	goods		Plain language description of the nature of a goods item sufficient to identify it for customs, statistical or transport purposes.	
M	Gross weight	6292	Goods Item. Gross Weight. Measure	L 28-52; P 63-74

			Weight (mass) of goods including packaging but excluding the carrier's equipment.	
Q1	Place of issue	3410	Document. Issue Location. Text	
			Name of the location where a document was issued and when appropriate, signed or otherwise authenticated.	
Q2	Date of issue	2006	Document. Issue Date Time. Text Date that a document was issued and when appropriate, signed or otherwise	L 04; P 45-62
			authenticated, in figures and words.	
Q3	Authenticat°	4426	Document. Authentication. Text Prof that a document has been authenticated indicating where appropriate the authentication party.	L62-64; P 09-44

THOSE SYNONYMOUS WITH THE UNLK

Field code	Field heading	UNTDED	Semantic definition	Physical location on UNLK
	Consigned to order of			
	Shipper, sender	3336	Consignor. Party Identification. Text	an35 x5; L04-08, P 09-44
			Name of the party consigning goods as stipulated in the transport contract by the party ordering transport	
	B/L No. Sender's ref	1154	Reference. Identifier Identifies a reference.	an35 x2; L 06-07, P 45-80
	Place of delivery of goods	3246	Consignment. Delivery Location.Text The place at which the cargo leaves the custody of the carrier under the terms and conditions of the transport contract	L 26; P 27-44

Marks and numbers	7102	Goods Item. Shipping Marks. Text	an17; L 28-64; P 09-26
		Free form description of the marks and numbers on a transport unit or package.	
Handling information	7102	Goods Item. Shipping Marks. Text Free form description of the marks and numbers on a transport unit or package.	an17; L 28-64; P 09-26
Measuremt, cubage, volume	6322	Goods Item. Gross Measurement Cube. Measure Measurement normally arrived at by multiplying the maximum length, width and height of pieces of package or transport equipment. Also known as cube.	L 28-38; P 72-80

ADDITIONAL TO THE UNLK

Field code	Field heading	UNTDED	Semantic definition	Physical location on UNLK
	Carrier name	3126	Carrier. Party Identification.Text	L 10-14; P 45-80
			Name and address of party providing the transport of goods between named points	
	Carrier identification	3127	Carrier. Party.Identifier To identify a party providing the transport of goods between named points.	L 09; P 63-80
	Place of receipt by pre-carrier	3302	Transport Movement. Pre- carriage Receipt Location.Text	L 22; P 27-44
			Name of the place at which goods are to be, or have been, taken over for carriage prior to the main transport	
	Port of loading	3334	Consignment. Loading Location.Text	L 24; P 27-44
			Name of a seaport, airport, freight terminal, rail station or other place at which goods are loaded onto the means of	

		transport being used for their carriage	
Airport of	3214	Transport Means. Departure	
departure		Location.Text	
		Name of the port, airport or other type of location from which a means of transport is scheduled to depart or has departed	
Port of discharge			
Place of delivery by on- carrier	3358	Transport Movement. On- carriage Receipt Location.Text	L 26 ; P 27-44
		Name of the place to which goods are to be, or have been, delivered by an on-carriage carrier following the main transport	
Requested	3050	Consignment. Route.Text	
routing		Description of a route to be used for the transport of goods.	
Destination station	3392	Consignment. Unloading Location.Text	L 26 ; P 09-26
		Name of a seaport, airport, freight terminal, rail station or other place at which goods are unloaded from the means of transport having been used for their carriage	
Airport of destination	3258	Transport Means. Destination Location.Text	
		Name of the port, airport or other type of location at which a means of transport is scheduled to arrive or has arrived	
Pre-carriage by	8428	Transport Movement. Pre- carriage Means Type.Text	L 22; P 09-26
		Means of transport by which goods are moved prior to their main transport.	
Vessel	8212	Transport Means. Identifier.Text	L 24; P 09-26

			Name of a specific means of transport such as the vessel name	
	Freight from	3090	Freight Charge. Payable From Location.Text	
			Name of place from which the transport charges tariff applies or where charges have been incurred.	
	Freight to	3102	Freight Charge. Payable To Location.Text	L 62; P 36-53
			Name of a place to which a transport charges tariff applies or where freight and other related charges are to be or have been incurred	
	Tariffs and routes requested			
	Freight rate	5126	Consignment. Freight Charge Basis Rate.Numeric	L 52-66; P 27-54
			Rate or price per unit of quantity, or percentage, on which freight charges and other charges are calculated.	
	Tariff applied	5430	Consignment. Tariff.Text	
			Code specifying a tariff applied to a consignment	
	Commodity	7357	Goods Item. Type. Code	L 28-50; P 52-62
	item no.		Code specifying a type of goods for Customs, transport or statistical purposes (generic term).	
I I	Chargeable weight, kg	6030	Chargeable Weight. Basis.Measure	
			Gross weight (mass) on which a charge is to be based	
	Tariff distance,	6110	Chargeable Distance. Measure	
	km		The distance between two points for which a specific tariff applies.	
	Rate of exchange	5402	Currency. Exchange Rate.Numeric	
			The rate at which one specified currency is	

		expressed in another specified currency	
Instruction as	4236	Payment. Arrangement. Text	
to payment for carriage		Free format text specifying the arrangements for a payment	
To be paid by	3472	Freight. Other Charge Payer.Text	
		Name and address of a party responsible for the payment of charges and fees other than freight costs	
Carriage chares,	5202	Consignment. Consignee Freight Charge.Amount	
consignee		Amount of charges payable to the carrier by the consignee	
Carriage charges,	5176	Consignment. Sender Freight Charge.Amount	
sender		Amount of charges payable to the carrier by the sender	
Deductions	5264	Consignment. Freight Charge	
		Deduction.Amount	
		Amount deductible from the carriage charges payable to the carrier by a consignee	
Deductions, sender			
Supplementary charges, consignee	5120	Consignment. Consignee Supplementary Charge.Amount	L 54; P 62-80
		Amount of additional charges payable to the carrier by a consignee	
Supplementary charges,	5002	Consignment. Sender Additional Charge.Amount	
sender		Amount of additional charges payable to the carrier by the sender	
Other charges, amount	5208	Consignment. Other Charge.Amount	
		Amount of specified individual charge or fee, other than weight and valuation charge in words and figures.	
Other charges, collect			

Other charges, consignee	5246	Consignment. Consignee Other Charge.Amount Amount of ancillary charges payable to the carrier by a consignee.	
Other charges, prepaid	5158	Consignment. Prepaid Other Charge.Indicator Indication that other charges are wholly prepaid	
Other charges, sender	5322	Consignment. Sender Other Charge.Amount Amount of ancillary charges payable to the carrier by the sender.	
Currency	6344	Currency. Text The name or symbol of a monetary unit or currency	
Cash on delivery amount	5017	Consignment. Cash On Delivery.Amount Monetary amount to be paid at time of delivery in figures	

909 Rec1 Annex 1-C3: International Sectoral UNLK – Transport related Insurance

- 910 Transport is separated into three sections: Transport and related services (C1), Main transport (C2) and
- 911 Insurance (C3).

912

- 913 1. FAMILY
- This is the root model for all documents pertinent to insurance related to transport services based on the
- 915 UNLK. It is based on the UNLK root model (annex 1-root)

916

922

923

- 917 2. SCOPE
- This sector includes the documents required for insurance of goods moving in international trade,
- 919 including the payment of insurance premiums. The main documentary functions can be categorized as
- 920 follows:
- Insurance agreements. Insurance contract; Insurance policy; Insurance certificate;
 - Notification documents: Insurance notice; Cover note; and
 - Administrative documents: Premium notice; Insurer's invoice.
- The most important of these is the Insurance certificate, which is a document issued to the insured certifying that insurance has been effected and that a policy has been issued. Such a certificate is used primarily when goods are insured under the terms of a floating or an open policy; it is usually not
- considered to be valid in Court without the policy itself. The Insurance certificate is widely used to save
- time and labour; it is often prepared the insured, with the insurer's agreement, and is usually valid even
- 929 without the insurer's endorsement.

930

- 931 3. EXISTING INTERNATIONAL LAYOUT KEYS
- 932 None

933

- 934 4. EXISTING INTERNATIONAL STANDARD FORMS
- 935 None

- 937 5. PARTICULAR ALIGNMENT CONSIDERATIONS OR PROBLEMS
- 938 Usually, but not always, the consignor/exporter is the insured party; hence, according to current
- practice, the more general term "Insured" should be used in the field for Consignor/Exporter of the
- 940 UNLK.
- The number usually given to Insurance certificates should be placed in the reference field of the UNLK.
- 942 For facts regarding transport which are required by the insurer, a "Transport details" field can be
- provided in accordance with the UNLK. Examples are information on means of transport, date of
- shipment and the date when the insurer's responsibility commences, transhipment, loading and delivery
- points. If the space is to be sub-divided, the layout should be based on that of the transport document
- oncerned, e.g. the ICS Standard Bill of Lading.
- 947 The "Value insured" should preferably be placed at the bottom of the field for "Terms and conditions"
- of the UNLK, i.e. in the space L 23/24, P 45-80. If the "Value insured" is required in letters also, this
- can be inserted in the space immediately above the value figures. If preferred, however, the "Value
- insured" can be placed at the bottom of the goods description area.
- In conjunction with details about "Shipping marks", it is desirable to indicate the type of load unit and
- packaging, since such data are useful for insurance purposes. They should be placed in accordance with
- 953 the UNLK.

- In addition to "Gross weight", in certain cases, it is essential to know the volume of the goods insured,
- particularly in the case of liquids (e.g. wine). Provided that an appropriate measure unit specifier is used
- 956 (litres, cubic meters, etc.) this information can be given in the "Gross weight" field.
- 957 Most insurance certificates in current use include information on "Insurance conditions", "Agent at
- 958 destination" and "Average adjuster". For these items, and for other particulars, optional space is
- available in the "Free disposal" area of the UNLK.
- As regards "Insurance conditions", only very brief reference should be made to the general conditions
- of contract under which the Certificate has been issued or the wording of the specific conditions
- 962 pertaining to the operation in question. It is therefore unnecessary to reproduce all the clauses of the
- 963 insurance policy on the Certificate.
- The two address indications of "Agent of destination" and "Average adjuster" may be placed either
- under each other or side by side, depending on space requirements for the insurance conditions or the
- need for a field for other particulars.
- 967 The space which in the UNLK is reserved for "Consignee" and "Modify address" may be used, either
- 968 for these particulars if required, or for the name of the beneficiary of the insurance if different from the
- 969 insured. It may be headed "Other particulars".
- 970
- 971

THOSE IDENTICAL WITH THE UNLK

Field code	Field heading	UNTDED	Semantic definition	Physical location on UNLK
D	Transport details	8012		
K1	Shipping marks	7102	Goods Item. Shipping Marks. Text Free form description of the marks and numbers on a transport unit or package.	an17; L 28-64; P 09-26
К3	No. packages	7224	Package. Quantity Number of individual items packaged in such a way that they cannot be divided without first undoing the packing.	L 28-51; P 27-33
K4	Kinds of packages	7064	Package Type. Text Description of the type of packaging of an item.	an17; L 28-64; P 34-51
K5	Description of goods	7002	Goods Item. Description. Text Plain language description of the nature of a goods item sufficient to identify it for customs, statistical or transport purposes.	an26 xn; L28-50; P 34-60
M	Gross weight	6292	Goods Item. Gross Weight. Measure Weight (mass) of goods including packaging but excluding the carrier's equipment.	L 28-52; P 63-74
Q1	Place of issue	3410	Document. Issue Location. Text Name of the location where a document was issued and when appropriate, signed or otherwise authenticated.	
Q2	Date of issue	2006	Document. Issue Date Time. Text Date that a document was issued and when appropriate, signed or otherwise authenticated, in figures and words.	L 04; P 45-62

Q3	Authenticat°	4426	Document. Text	Authentication.	L62-64; P 09-44
			authenticated	cument has been indicating where he authentication	

THOSE SYNONYMOUS WITH THE UNLK

Field code	Field heading	UNTDED	Semantic definition	Physical location on UNLK
	Insured	3136	Insured. Party Identification.Text Name and address of party which benefits from insurance coverage. For example, in transport this is usually the shipper	an35 x5; L 04-08; P 09-44
	References	1004	Document. Identifier Reference number identifying a specific document	an17; L 04; P 63-80
		1154	Reference. Identifier Identifies a reference.	an35 x2; L 06-07, P 45-80

ADDITIONAL TO THE UNLK

Field code	Field heading	UNTDED	Semantic definition	Physical location on UNLK
	Insurer	3070	Insurer. Party Identification.Text Name and address of	an35 x5; L 10-18; P 45-80
	Value insured (in letters)	5010	underwriter Consignment. Insured Value. Text	L 24; P 45-80
			Representation in letters of the total sum covered by an insurance for a particular shipment	
	Value insured (in figures)	5011	Consignment. Insured Value.Amount Representation in figures of the total sum covered by an insurance for a particular consignment.	L 26; P45-80

Insurance conditions	4112	Insurance. Condition.Text Reference to the general conditions of contract under which an Insurance certificate is issued, and/or wording of the specific conditions pertaining to the shipment in question.	
Agent at destination	3430	Insurer At Destination Agent. Party Identification.Text Name and address of the agent of the insurer's at the place of destination	an35 x5; L 50-54; P 09-44
Average adjuster	3360	Insurance Claims Adjuster. Party Identification.Text Name and address of the insurance claims adjuster.	an35 x5; L 56-60; P 09-44
Other particulars			
Insurance conditions	4112	Insurance. Condition.Text Reference to the general conditions of contract under which an Insurance certificate is issued, and/or wording of the specific conditions pertaining to the shipment in question.	

985 1. FAMILY

This is the root model for all official controls documents based on the UNLK. It is based on the UNLK root model (annex 1-root)

988

993

994

995

996

997

998

999

1000

1001 1002

1003

1004

1005

1006 1007

1008 1009

989 2. SCOPE

This sector includes documents required for the control of goods moving in international trade, conducted by various official bodies in exporting, importing and transit countries. These controls are required for a number of purposes, which can be categorized as follows:

- collection of Customs duties and taxes, safeguarding of revenue: Customs Goods declarations for export, home use, warehousing, transit, etc.; Single Administrative Documents; Cargo declarations; Customs invoice; Tax declarations for value-added tax, etc.; Transit bond-notes,
- quantitative restrictions on exports and imports: Applications for export or import license; export and import licenses,
- controls and restrictions regarding exchange: Exchange control declaration; Application for exchange allocation; Foreign exchange permit.
- sanitary, veterinary and plant controls: Phytosanitary, Sanitary and Veterinary certificates, and applications for such certificates.
- controls of quality and product standards: Goods control and inspection certificates and applications for such certificates; Regional appellation certificates.
- granting of preferential treatment for goods of certain origin: Certificates of origin and applications for such certificates; GSP Certificate; Declarations of origin.
- restrictions imposed to safeguard public security, cultural heritage, etc.: Dangerous goods declaration.
- collection of foreign trade statistics: Statistical documents for export and import.
- consular invoices are still required in some countries; it is sometimes asserted that they belong to one of the categories mentioned above.

1010 1011

10121013

1014

1015

1016

1017 1018

1019

1020

1021 1022

1023

1024

1025

1026

1027

1028

3. EXISTING INTERNATIONAL LAYOUT KEYS

- Goods declaration for home use (Kyoto Convention)
 - Layout key established by the Customs Co-operation Council and appended to Annex B1 of the Kyoto Convention.
- Goods declaration for export (Kyoto Convention)
 - Layout key established by the Customs Co-operation Council and appended to Annex C1 of the Kyoto Convention;
- Goods declaration for transit (Kyoto Convention)
 - Layout key established by the Customs Co-operation Council and appended to Annex E1 of the Kyoto Convention, also appended to Annex I to the Convention on International Multimodal Transport of Goods, Geneva 1980.
- Phytosanitary certificate (Plant Protection Convention)
 - o Model form laid down in the International Plant Protection Convention, Paris 1951.
- Certificate of origin (Kyoto Convention)
 - Layout key established by the Customs Co-operation Council and appended to Annex D2 of the Kyoto Convention.
- Dangerous goods declaration (UN/ECE/FAL Rec.11)
 - o Layout key recommended by ECE, aligned to UNLK.

1029 1030

1031 4. EXISTING INTERNATIONAL STANDARD FORMS

- Cargo declaration (International Maritime Organization IMO FAL Convention)
 - Model form recommended by IMO for use under Standard 2.3 of the IMO Convention on Facilitation of International Maritime Traffic (London, 1965).
 - GSP Certificate (UNCTAD)
 - Mandatory form established under the UNCTAD Generalized System of Preferences, black print on security (guilloche) paper, with reverse print, sets of two joined by perforated fold at upper edge.
 - Single Administrative Document (SAD)
 - O Document used within the European Union for import, export, and transit procedures.

1042 5. PARTICULAR ALIGNMENT CONSIDERATIONS OR PROBLEMS

- Application forms are often required by the bodies competent to issue licences and certificates.
- Sometimes, the licences and certificates are issued simply by endorsement of the application form,
- which then assumes the function of the official licence or certificate document. In other cases, the
- 1046 competent body issues a separate, official document on the basis of the data contained in the application.
- The application, or one copy of a dual-function application form, is always retained and filed by the
- 1048 competent body.

1033 1034

1035 1036

1037

1038 1039

1040 1041

- 1049 Considerable time and cost saving is possible if the competent body is prepared to accept and endorse
- separate licence or certificate forms filled in by the applicants.
- As at least two copies are needed, and provided that the application and licence/certificate forms are
- aligned, there are certain advantages in using separate forms for the Application and for the
- Licence/Certificate. First, the authority of the official document is enhanced if it carries the title Licence
- or Certificate rather than the title "Application for...".
- Secondly, the application form has some space for the formal application text and for data intended for
- use by the competent body in evaluating the case; it would not be appropriate for these data to appear
- also in the official document. In consequence, the space made free in the official document can be used
- for other purposes, e.g. for the formal certification which will thus be superimposed on the
- 1059 corresponding field in the application form.

1063

THOSE IDENTICAL WITH THE UNLK

Field code	Field heading	UNTDED	Semantic definition	Physical location on UNLK
A	Consignor (Exporter)	3336	Consignor. Party Identification. Text	an35 x5; L04-08, P 09-44
			Name of the party consigning goods as stipulated in the transport contract by the party ordering transport	
В	Consignee	3132	Consignee. Party Identification. Text	an35 x5; L 10-14, P 09-44
			Name and address of party to which goods are consigned.	
С	Notify Delivery	3144	Delivery Party. Party Identification. Text	L 15, P 27-44
	address		Name and address of party to which goods should be deliverd, if not identical with consignee such as the place where a container is to be, or has been, positioned.	
		3180	Notify Party. Party Identification. Text Name and address of a party	an35 x3; L16-18, P 09-44
			to be notified.	
E2	Reference number	1154	Reference. Identifier Identifies a reference.	an35 x2; L 06-07, P 45-80
G	Country whence consigned	3220	Exportation Country. Name. Text	L 16; P 45-61
			Name of country from which a consignment of goods was initially exported to the importing country without any commercial transaction taking place in intermediate countries.	
			Syn.: country whence consigned.	
			Country of despatch: country form which goods are despatched between	

,,,,,,,,,,,,,,,,,,,,,,,,,,,,,,,,,,,,,,,			countries of a Customs Union.	
Н	Country of origin	3238	Consignment. Origin Country Name. Text Name of the country in which the goods have been produced or manufactured, according to criteria laid down for the application of the Customs tariff or quantitative restrictions, or any measure related to trade.	L18; P 45-62
I	Country of Destination	3216	Name of the country to which the goods are to be delivered to the final consignee or buyer.	L 18; P 63-79
К3	No. packages	7224	Package. Quantity Number of individual items packaged in such a way that they cannot be divided without first undoing the packing.	L 28-51; P 27-33
K4	Kinds of packages	7064	Package Type. Text Description of the type of packaging of an item.	an17; L 28-64; P 34-51
K5	Description of goods	7002	Goods Item. Description. Text Plain language description of the nature of a goods item sufficient to identify it for customs, statistical or transport purposes.	an26 xn; L28-50; P 34-60
P	Value	5032	Goods Item. For Customs Declared Value. Amount Amount declared for customs purposes of those goods in a consignment which are subject to the same tariff/statistical heading, country information and duty regime.	
Q1	Place of issue	3410	Document. Issue Location. Text Name of the location where a document was issued and when appropriate, signed or otherwise authenticated.	

Q2	Date of issue	2006	Document. Issue Date Time. Text	L 04; P 45-62
			Date that a document was issued and when appropriate, signed or otherwise authenticated, in figures and words.	

THOSE SYNONYMOUS WITH THE UNLK

Field code	Field heading	UNTDED	Semantic definition	Physical location on UNLK
	Importer, Goods	3132	Consignee. Party Identification. Text	an35 x5; L 10-14, P 09-44
	consigned to		Name and address of party to which goods are consigned.	
		3020	Name and address of party who makes - or on whose behalf a Customs clearing agent or other authorised person makes an import declaration. This may include a person who has possession of the goods or to whom the goods are consigned	
	Place of origin	3238	Consignment. Origin Country Name. Text	L18; P 45-62
			Name of the country in which the goods have been produced or manufactured, according to criteria laid down for the application of the Customs tariff or quantitative restrictions, or any measure related to trade.	
	Marks and numbers	7102	Goods Item. Shipping Marks. Text	an17; L 28-64; P 09-26
			Free form description of the marks and numbers on a transport unit or package.	
	Distinguished marks	7102	Goods Item. Shipping Marks. Text	an17; L 28-64; P 09-26
			Free form description of the marks and numbers on a transport unit or package.	

Name of produce	7002	Goods Item. Description. Text	an26 xn; L28-50; P 34-60
		Plain language description of the nature of a goods item sufficient to identify it for customs, statistical or transport purposes.	
Tariff heading	7357	Goods Item. Type. Code Code specifying a type of goods for Customs, transport or statistical purposes (generic term).	L 28-50; P 52-62
Net weight, quantity, quantity declared	6160	Net Weight. Measure Weight (mass) of goods including any packaging that normally going with the goods.	L 28-34; P 63-71
Measurement	6322	Goods Item. Gross Measurement Cube. Measure Measurement normally arrived at by multiplying the maximum length, width and height of pieces of package or transport equipment. Also known as cube.	L 28-38; P 72-80

ADDITIONAL TO THE UNLK

Field code	Field heading	UNTDED	Semantic definition	Physical location on UNLK
	Documents attached	1346	Enclosed Document. Function Name Text Name of an enclosed document function	
	Import licence no.	1107	Import Permit. Identifier Reference number to identify an import licence or permit	L 04; P 63-80
	Export licence no.	1208	Export Permit. Identifier Reference number to identify an export licence or permit	L 04; P 63-80
	Manifest no.	1188	Transport Contract Document. Identifier	an17; L 04; P 63-80

		Reference number to identify a document evidencing a transport contract	
Transport document no.	1188	Transport Contract Document. Identifier Reference number to identify a document evidencing a transport contract	an17; L 04; P 63-80
Invoice date	2376	Invoice Document. Issue Date Time.Text Date of issue of an invoice, in figures and words	L 04; P 45-62
Invoice number	1334	Invoice Document. Identifier Reference number to identify an invoice	an17; L 04; P 63-80
Declarant	3140	Declarant. Party Identification.Text Name and address of party which makes a declaration to an official body or - where legally permitted - in whose name, or on whose behalf, a declaration to an official body is made	an35 x5; L 04-08; P 09-44
Bank			
Official issuing body			
Itinerary	3050	Consignment. Route.Text Description of a route to be used for the transport of goods.	
Identification of means of transport	8212	Transport Means. Identifier.Text Name of a specific means of transport such as the vessel name	L 24; P 09-26
Vessel	8212	Transport Means. Identifier.Text Name of a specific means of transport such as the vessel name	L 24; P 09-26

Annex 2 - Iterative Process of Document Review

A very important and valuable feature of the UN Layout Key (UNLK) standard is the ability to simplify, harmonise and standardise the data needed to meet the requirements of domestic and international trade. The standard offers the opportunity to eliminate duplication of data and remove any redundancy in the trade-related information demanded by business and government. This approach invariably leads to establishment of a much smaller but more effective national dataset to meet business needs and comply with official obligations.

Developing a series of aligned trade forms derived from the UNLK standard allows the information flow to be modernised, streamlined and fast-tracked greatly increasing the performance of the supply and value chains. The significant benefits of the UNKL standard accrue when the series of aligned forms are introduced and business and government migrate to the new system.

However, the benefits need not cease with the introduction of the new set of documents. To ensure the standard continues to deliver optimum results, trade—related information requirements and the forms in the aligned series should be regularly reviewed. The review should be conducted by a joint public and private sector working party to ensure that the regulatory and official requirements and the business needs of the trading community are fully considered in an open, transparent and inclusive way.

The suggested methodology of the working party is shown in the figure below:

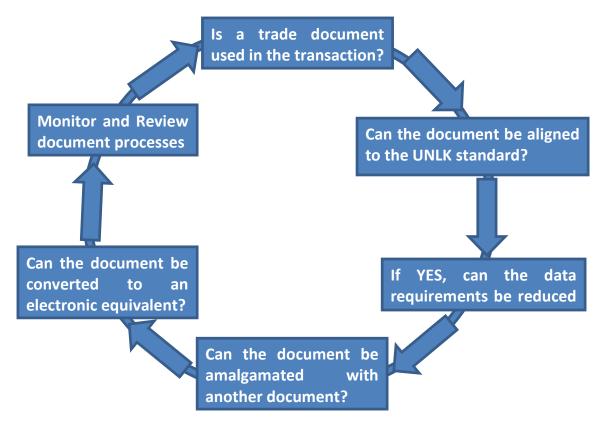


Figure Annex2.1: Iterative Process of Document Review

The 'virtuous circle' diagram envisages a rolling programme of review for all documents used in domestic and international trade conducted every three to five years. For ease of conducting the programme and utilizing the expertise of the participants in the working party, the documents should be divided into specific functional groups, for example Commercial, Transport, Financial (including international payments) and Official. The suggested divisions are indicative and not exhaustive.

A schedule or calendar for the document groups should be agreed by an oversight or supervisory committee to ensure consistency of methodology and outputs from each group. Adopting this approach should make the review programme manageable, efficient and effective. Equally a structured programme should reduce the time and burdens on participants of the individual review groups.

The outcome from the rolling programme would be an action plan to remove unnecessary trade documents. Where this is not immediately possible the action plan should offer imaginative an innovative ways of replacement by other methods. In this respect the members of the review groups should embrace the concept of simpler, easier trade processes through radical yet well informed and considered solutions. In this respect, and as the diagram illustrates, the review groups should actively consider whether the trade document could be converted to an electronic equivalent using recognised and established e-business standards.

Annex 3 - Road Map for an Aligned Series of Trade Documents

- 1113 The adoption by government of Recommendation No. 1 United Nations Layout Key for Trade
- 1114 Documents (UNLK) demonstrates the political will to support internationally agreed standards and use
- them to improve the trading performance of the country greatly assisting a strategic programme of
- economic development and wealth and employment creation. Equally the similar adoption of the
- standard by the trading community shows a determination to modernise and streamline business
- 1118 processes to improve more efficient and effective supply and value chains in global commerce.
- The decision to adopt the UNLK standard by either the public or private sector (or hopefully both) is
- the crucial first step in the programme to introduce an aligned series of trade documents. Once the
- strategic decision has been made a tactical 'Road Map' can be developed for implementation.
- Experience and empirical evidence has shown implementation will consist of four major phases; Plan,
- Potential Usage and Users, Production and Promotion and Publicity.
- The Road Map towards aligned series of trade documents should involve experts working on Single
- Window data harmonization as outlined in UNECE Recommendation 34 (Data Simplification and
- Standardization for International Trade). The cooperation between public and private sector in this task
- is also outlined in Recommendation 40 (Consultation Approaches).

1128 **PLAN**

1131

1132

1133

1134

1135

1138 1139

1140

1112

- The starting point of the Road Map should be the selection of a Lead Agency or Project Team to develop the implementation plan. Several option exist for the formation of the lead agency:
 - Public sector with members drawn from government authorities with direct interest in the functioning of the trade process;
 - Private sector with participants from all trade and industry sectors with recognised and acknowledged expertise in the domestic and international trade transaction;
 - A public and private sector partnership combining the two options;
- The National Trade Facilitation Body already in existence or due to be established under international treaty obligations, or
 - An independent body with membership including public, private and third sector participants and individual experts in the field of the trade transaction process and supply chain management.
- The options are indicative and not exhaustive. The selection process should not be limited or restricted but free to consider imaginative and innovative solutions based on the needs of the implementing
- country or trading community.
- After the formation of the lead agency, stage two of the Rod Map should be an inventory of the
- documents currently used in domestic and international trade transactions. The documents could be
- divided into groups by either industry sector (for example commercial, transport, banking, finance) or
- particular links in the supply chain (such as contract negotiation, preparation for export, importation
- and final payment). Once the schedule of documents has been completed, an initial review should be
- undertaken to decide the forms to be aligned to the UNLK standard. The review could follow the process
- described earlier in Annex 4 Iterative Review of Trade Documents.

11511152

1153

POTENTIAL USUAGE AND USERS

- 1154 Conducting the inventory of existing trade forms provides the ideal opportunity to consult with the
- business community about their documentation needs and usage. The establishment of Aligned
- Documents Advisory Groups (ADAG) is a proven track record of achieving this objective. The Groups
- 1157 could correspond with the industry and trade sectors or the individual links in the domestic and
- international supply chains identified earlier in the review. This approach would allow companies, trade
- services providers, small and medium size enterprises (SME) to inform the planning process

- 1160 Equally, government should be invited to send representatives from the authorities involved in trade
- controls to form a Group to review the official forms demanded from the trading community. The 1161
- 1162 government ADAG should also take the opportunity to examine the individual data elements required
- to populate official forms. The purpose of the examination would be to remove duplication, eliminate 1163
- redundancy and consolidate information requirements into a much simpler, more harmonised national 1164
- 1165 data set.

1169

1175

1193

- The ADAGs would assist the Lead Agency to develop and action plan for the successful introduction 1166 1167 of the aligned series of trade forms. The Groups would:
 - Explain current trade document usage
 - Identify specific business needs for particular trade sectors
- Discuss ownership and copyright issues, and agree an intellectual property rights strategy 1170 1171 respecting ownership but embracing an 'open' approach to usage of the aligned forms
- Identify instances where a national standard document is required 1172
- 1173 Provide input on the design and technical specifications of aligned forms and national 1174 standard documents
 - Identify the priorities for the introduction of the new aligned and standard forms.
- 1176 The initial work programme of the ADAGs should take between 6 and 9 months and a fitting tribute to
- the collaborative efforts could be the publication of a manual containing the UNLK aligned forms and 1177
- 1178 the national standard documents. The manual would provide a representation of each form with it
- 1179 copyright owner, whether it is fully aligned, or a national standard, or a recommended format and the
- 1180 methods of reproduction.
- 1181 The ADAGs should not be disbanded on completion of the initial review. The Group should be invited
- 1182 to remain active and help the Lead Agency with regular reviews of form design and usage.
- 1183 Independent of the work of the ADAGs, the Lead Agency should undertake a review of trade forms
- 1184 issued by the governments of trading partner nations. The purpose would be to assess the usage of the
- documents by the trading community and the possibility of producing a national standard based on the 1185
- 1186 UNLK that would meet the official requirement of the government of the overseas country.
- 1187 The review would require contact with the local representatives of the overseas government, most
- commonly the embassy or trade consulate. Negotiations should emphasise the mutual benefits of a 1188
- 1189 standard document for exchanging simpler, more accurate and timely trade-related information. Past
- 1190 examples of the alignment of country specific documents such as the Certified Invoice, and the
- 1191 Certificate of Value and Origin have demonstrated this approach improves the efficiency and
- effectiveness of the trading performance between the two nations. 1192

PRODUCTION

- 1194 The successful introduction of the UNLK standard and derived aligned trade forms will be better
- assured if a 'product' is readily available for potential users. The Lead Agency should engage with 1195
- 1196 commercial vendors by offering the opportunity to reproduce the aligned series of trade documents by
- 1197 either printed blank forms or by computer-based software solutions. Without the commercial incentive
- 1198 of a reasonable return it is unlikely that sufficient 'producers' will devote the time, effort and financial
- investment required to develop products for the marketplace that would offer efficient, reliable and cost-1199
- effective merchandise for the potential users. 1200
- 1201 An alternative to the commercial option is for government or similar authority, or an independent non-
- 1202 profit organisation to find the resources to offer the aligned series of trade documents as a free public 1203
- service. When considering this option, the Lead Agency should review the implementation of the
- 1204 standard in other countries. These experiences often show commercial producer are more likely to
- 1205 respond better and quicker to changes in the marketplace and developments in trading practices than
- governmental or third sector organisations. 1206
- 1207 If the commercial option is selected, the Lead Agency would need to identify the different types of
- 1208 product to market the aligned series of trade forms. The product could be subdivided into specific

categories with contracts offered to vendors after an open and transparent tender process. Experience from previous implementations has shown the categories most commonly include:

- Printing licences with the right to reproduce as blank forms all the documents in the aligned series of trade forms, including any national standard forms.
- Printing licences for specified documents with reproduction restricted to certain forms in the aligned series or national standard forms. (This approach allows smaller printing companies to offer a tailored product to the market).
- Direct Printing Licence granted to individual companies that wish to develop their own 'inhouse' system of forms production. The Licence could be either open and general for all trade documents or restricted to specific trade forms.
- Laser Printing Licence granted to software vendors to reproduce either blank or completed forms using laser printers.
- Software Licence granted to vendors to reproduce a graphical representation of aligned and
 national standard forms on a computer screen for completion. The output would be
 transmitted using recognised international electronic business standards. This type of
 licence could also be granted to individual companies that have in-house commercial
 systems for producing and transmitting completed trade documentation.
- The list is non-exhaustive and is not limited or restricted to the actual bodies, issues or objectives listed. The Lead Agency, in consultation with Governments and the Aligned Documents Advisory Groups should treat it as a starting point based on previous experience. Further research should be undertaken to ensure the range of licences offered to commercial interests fully meet the identified trading needs of country or economy.
- The Lead Agency should also consider other methods of getting the UNLK standard to market. In addition to a licencing regime, a system of authorisation and registration could be introduced. Third party organisations such as trade associations could be approved to promote the aligned series of trade forms. These multiplier bodies would be allowed to licence individual companies and other trading entities to reproduce the forms and would be responsible for managing and monitoring the production system. This approach could prove valuable where a trade or industry sector (for example maritime and air transport, logistics providers, express carriers, freight forwarding) own the documents required in the trade transaction, the supply chain or the transit of goods.
- Further issues the Lead Agency should consider include; the scale of fees for the direct licence, the level of charge for authorisation and registration, an Intellectual Property Rights policy, copyright, and perhaps most importantly conducting an 'Alignment Quality' check for all licensees and authorised organisations.

PROMOTION AND PUBLICITY

- The introduction of an aligned series of trade documents will result in major changes to the way the business community prepares and presents trade data to trading partners, trade services providers and government. Indeed, in some cases it may require re-engineering specific business methods. Equally, government will need to consider proactively and constructively to way it accepts and processes information from the trading community.
- 1250 Consequently, the lead agency should develop and awareness programme to explain the benefits of 1251 aligned trade documents. These advantages have been described in the Recommendation earlier in the 1252 Guidelines. They are summarised in the following illustrative figures:

1253		BENEFITS FOR				
1254	BENEFITS FOR TRADE	GOVERNMENT				
1255	Easy to complete	Improved trader compliance				
1256	Elimination of errors	More accurate trade data				
	Less administrative burdenReduced costs	Data available earlierReduced processing times				
	• Reduced costs	Reduced processing times				
10.00		1259				
1260	· · · · · · · · · · · · · · · · · · ·	Benefits for Trade and Government				
1261 1262 1263 1264	the degree of change required to migrate to the	ance of business and government legacy systems and e series of aligned forms. The awareness programme vill acknowledge this situation and provide a suitable				
1265 1266 1267 1268 1269 1270 1271 1272	organisations' to join the awareness programme. Invitations could be sent to trade associations, business representation organisations (for example the national Chamber of Commerce), third sector bodies (such as charities) and academic institutions. These 'multiplers' could publicise the implementation plan in the trade press, through other promotion channels (such as broadcast media) radio and by using social media applications. The organisations could also invite to send experts to assist in developing and giving presentations at workshops, seminars and other events planned to increase awareness of					
1273 1274 1275 1276 1277 1278 1279 1280 1281	both human and financial. The budget should cover the cost of staff, both permanent and temporary, support facilities and equipment, and travel and accommodation for any series of events. Funding a promotion and publicity campaign can prove problematic for some developing countries and economies in transition. Equally finding adequate financial resources can pose problems for the business community especially the small and medium sized enterprise sector. However, the full benefits of the implementation of the UNLK aligned series of trade documents would not be achieved unless the appropriate funds are committed to the awareness programme.					
1283	CONCLUSION					
		ith any chosen or identified energters should wark are				
1284 1285 1286 1287	The Lead Agency and implementers, together with any chosen or identified operators should work on the individual stages of the Road Map simultaneously. A detailed route should be mapped to identify when a particular stage begins and finishes, where overlaps would be likely to occur and where bottlenecks might be encountered so they can be effectively managed.					